

## **British Rail International**

# **Ferry Vehicles**

#### © COPYRIGHT NOTICE

This PDF file has been created from the original book with permission of BRB (Residuary) Ltd who, including the relevant successor organisation, retains copyright in the original document.

This PDF version courtesy of Chris Dugdale, 2016.

Individuals may: use, retain and print out this PDF version for their private information or for that of their non-commercial enthusiast society or railway club.

This document and any copies produced from it in any form may not be sold or lent for any payment in any form other than to cover copying or transmission costs. No reproduction permitted in any other form or circumstance without prior permission from the original copyright holder.

CONTROLLED

DERBY CONTROLLED COPY: 8029001/001

Diagram Book No. 330

BRITISH RAILWAYS (BR)

Country 70

**CAR CARRIERS** 

Exchange Condition 81

Diagram

**Description** 

Vehicle Numbers

WIE 789

5 - ELEMENT CAR CARRIER

81 70 4971 000 - 059

BRITISH RAILWAYS (BR)

Country 70

**INTERMODALS** 

Exchange Condition 31

**Diagram** 

Description

Vehicle Numbers

FIE 790

144t GLW INTERMODAL

31 70 4938 000 - 224

BRITISH RAILWAYS (BR)

Country 70

**OPEN WAGONS** 

Exchange Condition 21

Diagram

Description

Vehicle Numbers

**OIE 247** 

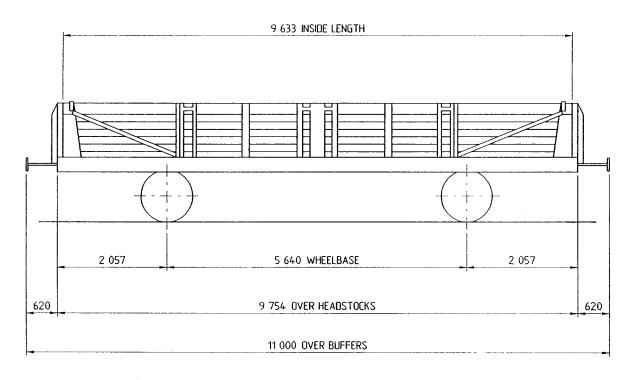
2 AXLE 40t GLW OPEN

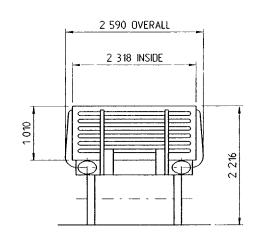
21 70 6094 044, 046, 049, 053, 056, 057

### 2 AXLE 40 t GLW TUBE WAGON

**OIE 247** 

	Α	1	В	С	D			TOPS INF	ORMATION				
90	18	t 2	22 t	26 t		AARKND	OPERATING S	SPEED	BRAKE FORCE	DATA	EXCESS	RA	DESIGN
S	18	t :	22 t	26 t		CARKND	60 mile/h UP TO	40 tonne GLW	AB 7t FORCE UP TO	20 4 61 14	LENGTH	(GLW)	SHEET
120						OIXC	mile/h ABOVE	40 tollile GLVV	17t FORCE ABOVE	20 t <b>GLW</b>	8	6	
									VB 7t FORCE UP TO 40t	GLW			





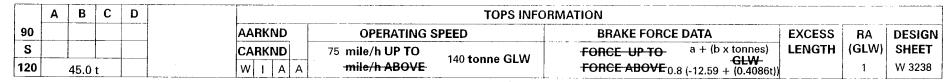
TARE-	13.66 t	_
CAPACITY, WEIGHT-	26 t	
CAPACITY, VOLUME-	21 m³	
FLOOR AREA-	32 m²	
MIN.CURVE-	12 m	
GEN.ARRGT.DRG.No	DN 21949	

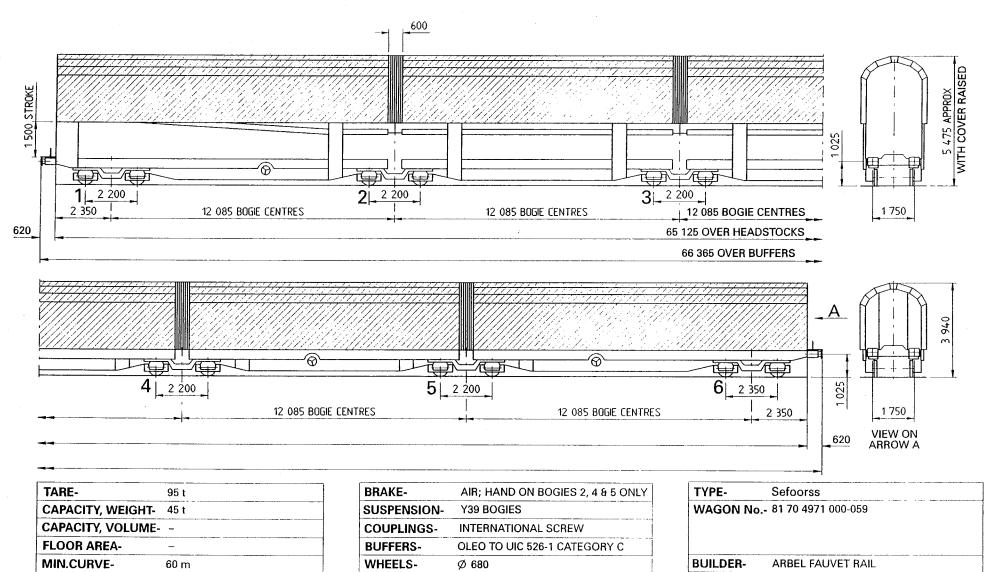
BRAKE-	DUAL
SUSPENSION-	DOUBLE LINK
COUPLINGS-	SCREW
BUFFERS-	HYDRAULIC
WHEELS-	Ø 1 000 mm
JOURNALS-	Ø 130 mm

TYPE-	Ffs	
WAGON N	lo. <b>-</b>	
21 70	0 6094 044,	046, 049, 053, 056, 057
BUILDER-	B.R.	
OWNER-	B.R.	
		02 02 01 JECUT 2

#### 5 - ELEMENT CAR CARRYING WAGON

WIE 789





GEN.ARRGT.DRG.No.- 0-604 304

Ø 120

JOURNALS-

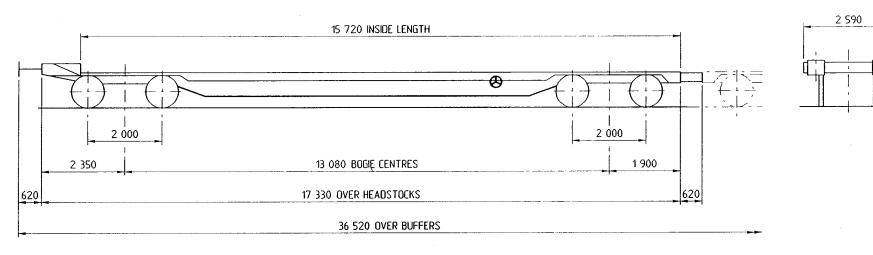
OWNER-


RfD

#### 144 t GLW INTERMODAL WAGON

FIE 790

	Α		В	С	D				TOPS INFO	RMATION				
90							AARKND	OPERATING	SPEED	BRAKE FORC	E DATA	EXCESS	RA	DESIGN
S	128	3t 14	44t	144t		**	CARKND	90 mile/h UP TO	112 tonne GLW	FORCE UP TO	0.04 + (0.944 x t) GLW	LENGTH	(GLW)	•••
120	128	3t 13	36t	136t			FIAB	75 mile/h ABOVE	112 tomie GLVV	FORCE ABOVE	GLVV		5	W3080





TARE-	36.5 t
CAPACITY, WEIGHT-	107.5 t
CAPACITY, VOLUME-	
FLOOR AREA-	
MIN.CURVE-	60 m
GEN.ARRGT.DRG.No	0 605 802

BRAKE-	AIR; SCREW HANDBRAKE
SUSPENSION-	Y33A BOGIES
COUPLINGS-	INTERNATIONAL SCREW
BUFFERS-	OP 364 GX
WHEELS-	Ø 840 mm
JOURNALS-	Ø 130 mm

TYPE-	Sfggmrrss
WAGON No	31 70 4938 000 - 224
÷	
BUILDER-	ARBEL FAUVET RAIL
BUILDER- OWNER-	ARBEL FAUVET RAIL