British Railways Board

Mechanical & Electrical Engineering Department

VEHICLE DIAGRAM BOOK Nº 230

FOR

Diesel Electric Multiple Unit Trains

(Including H.S.T.)

This PDF file has been created from the original book with permission of BRB Residuary Ltd who, retain copyright in the original document.

The original book was provided courtesy of Eddie Knorn.

This PDF version by David Faulkner, 2012.

© COPYRIGHT NOTICE

Individuals may: use, retain and print out this PDF version for their private information or for that of their non-commercial enthusiast society or railway club.

This document and any copies produced from it in any form may not be sold or lent for any payment in any form other than to cover copying or transmission costs. No reproduction permitted in any other form or circumstance without prior permission from the original copyright holder



Contained in this book:

Design		Vehicle	ex	_	
Code	Class	Type	Diag	Issue	Date
DA201	210	DMS		1	Sep 80
DB201	201	DMBS	650	3	Dec 81
	202				
DB202	203	DMBS	651	3	Dec 81
	206				
	204				
DB203	205	DMBS	652	2	Dec 81
	205/1				
DB204	205	DMBS	656	3	Dec 85
DB205	207	DMBS	655	1	Sep 80
DB206	210	DMBS		2	Aug 82
DB207	205/1	DMBS		1	Sep 80
DE201	207	DTS	681	3	Nov 84
DE202	204	DTS		4	Nov 84
DE203	210	DTS		3	Aug 82
DE204	205/1	DTS		1	Sep 80
	204				
DE301	205	DTC	679	5	Dec 85
	205/1				
DE302	205	DTC	683	2	Nov 84
DE303	205	DTC	680	1	Sep 80
DH201	201	TS	670	2	Dec 81
DII 0 0 0	202	 ma	с п 1	<u></u>	NT 04
DH202	203	TS	671	2	Nov 84
DI1000	205	т <u>о</u>	 C 7 0		No. 04
DH203	205/1	TS	672	4	Nov 84
DH205	210	TS		3	Aug 82
DH206	205/1	TS		2	Dec 81
DH301	207	TC	667	2	Nov 84
DH302	210	TC		2	Aug 82
DH303	201	TC	660	1	Jun 81
	201				
DH304	202	TC	661	2	Nov 84
	203				
DH305	206	TC	660	1	Jun 81
GH102		TF	666	7	Mar 87
GH103		TF		2	Mar 87
GH202		TS	675	3	Mar 87
GH203		TS		5	Mar 87
GJ201		TGS	676	3	Mar 87
					·

Design Code	Class	Vehicle Type	ex Diag	Issue	Date
GK101		TRFB	697	2	Mar 87
GK102		TRFM		1	Mar 87
GK202		TRSB	695	4	Mar 87
GK401		TRUB	697	5	Mar 87
GL101		TRFK	696	2	Mar 87
GL402		TRUK	696	3	Mar 87
GM401		TLUK		2	Mar 87
GN401		TRB		2	Mar 87

PREFACE

A complete list of Vehicle Diagram Books is shown below, together with new or revised book reference numbers & the colours of the respective book covers. The existing Diagram books covering Locomotives and Rail Crane vehicles which were previously shown with MT/reference numbers, have now received new covers in accordance with this revised numbering system.

REVISED VEHICLE DIAGRAM BOOK NUMBERS

Vehicle Type	Diagram Book No	Colour of Cover	Vehicle Type	Jiagram Beok No	Colour of Cover
Locomotives:- Diagra	am Book Series 100		Freight Vehicles:- Diagram Boc	k Series 300	an de la construit de la const
Diesel Electric Main Line Locos (I	100 Previously No MT/25)	Red	Privately Owned Freight Vehicles	300	White
Electric Main Line Locos (H	110 Previously No MT/26)	Green	Privately Owned International Ferry Vehicle	310	White
Diesel Shunting Loca	os 120 Previously No MT/27)	Yellow	BR Revenue Freight Vehicle	320	Buff
	Unit Stock:- Diagram Bo	ook Series 200	BR International Ferry Vehicles	3 30	Buff
Loco Hauled Coaches	200	Orange		A 10	
Electric Multiple Un	nits 210	Blue	Foreign Administration Freigh Vehicles	t 340	White
Diesel Multiple Unit (Railcar)	ts 220	Pink	BR Service Department Vehicles	3 50	Buff
Diesel Electric Multiple Units (HST)	230	Pink	ON Track Plant:- Diagram Book	Series 400	
			Rail Cranes & Tracklaying Vehi (Previously	cles 400 7 No MT/212)	Red
ĨĸĸĸŎĸĊĸŦĸġĸŎġĊġĊĸŎĊġġĸĸĊĸĸĸĸĸĊŎĊġĊĸĊĸĬĊĸĸĸĸĸĸĸĸĸĸ	1999 - The State of the State o		Issued by:-		
JULY 1982	•		Director of Mechanical & H Railway Technical Centre DERBY	Clectrical Engir	neering

DEVISION DECODD

N	DATE	INSERTED BY	REVISION NUMBER	DATE	INSERTED BY	REVISION NUMBER	DATE	INSERTED BY
	OCT. 81							
	FEB. 82.		•					
	OCT 82							
	FEB 83							
	JUNE 83							
	OCT 83						1	
	JULY 84							1
	MAR. 85							
	DEC 85		· ·					
	MAR.86	(
	AUG. 86							
	SEPT. 87							
						·		<u> </u>
							<u> </u>	<u> </u>
alan yana <u>ku</u> ngan yang yang yang yang yang yang yang								<u> </u>
	1			+				+
undeborne bestaaren dat							+	
n na fan skriver of second			· ·				<u> </u>	
Ballius Allia Balaanaa	-			+			<u> </u>	<u> </u>
			-	-			<u> </u>	<u> </u>
والمتعادية والمتعادية المتعادية المتعاد	+		i			-		
<u> aan yn det de tee</u>							<u> </u>	
		·						+
- -	-						and the state of the	

Original © BRB Residuary Ltd

Original diagrams courtesy of Eddie Knorn. This PDF copy by J.D. Faulkner, 2012

Appendix To Vehicle Diagram Book № 230 Diesel Electric Multiple Unit Trains

(Including H.S.T.)

INDEX

OF

DEMU. VEHICLE NUMBERS TO DESIGN CODE

Original diagrams courtesy of Eddie Knorn. This PDF copy by J.D. Faulkner, 2012

0	REF/ WNER VEH ODE NO/SFX	DESIGN Code	PREF/ OWNER VEH CODE NO/SFX	DESIGN Code	PREF/ OWNER VEH CODE NO/SFX	DESIGN Code	PREF/ Owner Veh Code No/Sfx	DESIGN Code	PREF/ Owner Veh Code No/Sfx	DESIGN CODE
๚๚๚๚๚๚๛๛๛๛๛๛๛๛๛๛๛๛๛๛๛๛๛๛๛๛๛๛๛๛๛๛๛๛๛๛๛	$\begin{array}{c} 53001\\ 54000\\ 54000\\ 54000\\ 57000\\ 57000\\ 60000\\ 60000\\ 600003\\ 600003\\ 600003\\ 600003\\ 600003\\ 600012\\ 600013\\ 600012\\ 600013\\ 600013\\ 600013\\ 600014\\ 60015\\ 600014\\ 600015\\ 600014\\ 600015\\ 600012\\ 100000\\ 600023\\ 100000\\ 600023\\ 100000\\ 600023\\ 100000\\ 600023\\ 100000\\ 600023\\ 100000\\ 600023\\ 100000\\ 600023\\ 10000\\ 600023\\ 10000\\ 600023\\ 10000\\ 600023\\ 10000\\ 600023\\ 10000\\ 600023\\ 10000\\ 600025\\ 10000\\ 600025\\ 10000\\ 600025\\ 10000\\ 600025\\ 10000\\ 600025\\ 10000\\ 600025\\ 10000\\ 600025\\ 10000\\ 6000025\\ 10000\\ 600025\\ 10000\\ 60000\\ 1000\\$	DA201 0A DB206 0A DB203 0A DE203 0A DE203 0A DH205 0A DH205 0A DH205 0A DB201 0C DB201 0C DB201 0A DB201 0A DB201 0A DB201 0A DB201 0A DB201 0C DB201 0C DB202 0A DB202 0A	S 60145 S 60146	DB202 OA DB203 OA <td>$\begin{array}{cccccccccccccccccccccccccccccccccccc$</td> <td>DB204 OA DB204 OA DB204 OA DB204 OA DB204 OA DB201 OA DH201 OA DH202 OA <td>S = 60556 S = 605578 S = 605578 S = 605560 S = 60560 S = 60602 S = 60606 S = 60602 S = 60602 S = 60606 S = 60612 S = 60652 S = 60652 S = 60655 S = 60655 S = 60655 S = 60655 S = 606657 S = 606657 S = 606657 S = 606662 S = 606666 S = 606662 S = 606666 S = 606</td><td>DH202 0A DH202 0A DH301 0A DH203 0A</td><td>$\begin{array}{cccccccccccccccccccccccccccccccccccc$</td><td>DH203 0A DH203 0A DH303 0A DH303 0A DH303 0A DH303 0A DH303 0A DH304 0A DH3</td></td>	$\begin{array}{cccccccccccccccccccccccccccccccccccc$	DB204 OA DB204 OA DB204 OA DB204 OA DB204 OA DB201 OA DH201 OA DH202 OA <td>S = 60556 S = 605578 S = 605578 S = 605560 S = 60560 S = 60602 S = 60606 S = 60602 S = 60602 S = 60606 S = 60612 S = 60652 S = 60652 S = 60655 S = 60655 S = 60655 S = 60655 S = 606657 S = 606657 S = 606657 S = 606662 S = 606666 S = 606662 S = 606666 S = 606</td> <td>DH202 0A DH202 0A DH301 0A DH203 0A</td> <td>$\begin{array}{cccccccccccccccccccccccccccccccccccc$</td> <td>DH203 0A DH203 0A DH303 0A DH303 0A DH303 0A DH303 0A DH303 0A DH304 0A DH3</td>	S = 60556 S = 605578 S = 605578 S = 605560 S = 60560 S = 60602 S = 60606 S = 60602 S = 60602 S = 60606 S = 60612 S = 60652 S = 60652 S = 60655 S = 60655 S = 60655 S = 60655 S = 606657 S = 606657 S = 606657 S = 606662 S = 606666 S = 606662 S = 606666 S = 606	DH202 0A DH202 0A DH301 0A DH203 0A	$\begin{array}{cccccccccccccccccccccccccccccccccccc$	DH203 0A DH203 0A DH303 0A DH303 0A DH303 0A DH303 0A DH303 0A DH304 0A DH3

Original BRB Residuary Ltd

(visit http://www.barrowmoremrg.co.uk)

1

PREF/ OWNER VEH CODE NO.75F DESIGN S 60817 DES02 0A S 60818 DES01 0A S 60819 DES01 0A S 608219 DES01 0A S 60821 DES02 0A S 60822 DES02 0A S 60823 DES01 0A S 60824 DES01 0A S 60825 DES01 0A S 60825 DES01 0A S 60827 DES03 0A S 60827 DES03 0A S 60828 DES03 0A S 60829 DES03 0A S 60829 DES03 0A S 608030 DES03 0A S 608030 DE201 0A S 60901 DE201 0A S 60904 DE201	OWNER VEH DESIGN CODE NO/SFX CODE S 60817 DES302 0A S 60818 DES301 0A S 60819 DES301 0A S 60820 DES302 0A S 60821 DES301 0A S 60822 DES301 0A S 60823 DES301 0A S 60824 DES301 0A S 60824 DES301 0A S 60826 DES303 0A S 60826 DES303 0A S 60827 DES303 0A S 60829 DE3303 0A S 60831 DE301 0A S 60832 DE303 0A S 60701 DE201 0A S 60702 DE201 0A S 60703 DE201 0A<		
S 60817 DE302 0A S 60818 DE301 0A S 60820 DE302 0A S 60821 DE301 0A S 60822 DE302 0A S 60822 DE302 0A S 60822 DE301 0A S 60824 DE301 0A S 60824 DE301 0A S 60825 DE303 0A S 60826 DE303 0A S 60826 DE303 0A S 60827 DE303 0A S 60828 DE303 0A S 60831 DE303 0A S 60832 DE303 0A S 60832 DE303 0A S 60804 DE201 0A S 60901 DE201 0A S 60902 DE201	5 60817 DE302 0A 5 60818 DE301 0A 5 60820 DE302 0A 5 60820 DE302 0A 5 60820 DE302 0A 5 60822 DE302 0A 5 60823 DE301 0A 5 60825 DE301 0A 5 60826 DE303 0A 5 608267 DE303 0A 5 608270 DE301 0A 5 608270 DE201 0A 5 609107 DE201 0A 5 609107 DE201 0A 5 DE201	PREF/ OWNER VEH DESIGN CODE NO/SFX CODE	
S 60829 DE303 0A S 60830 DE303 0A S 60831 DE303 0A S 60832 DE303 0A S 60900 DE201 0A S 60902 DE201 0A S 60903 DE201 0A S 60904 DE201 0A S 60905 DE201 0A S 60906 DE201 0A S 60906 DE201 0A S 60908 DE201 0A S 60908 DE201 0A S 60909 DE201 0A S 60909 DE201 0A S 60910 DE201 0A	S 60829 DE303 0A S 60831 DE303 0A S 60832 DE303 0A S 60900 DE201 0A S 60901 DE201 0A S 609303 DE201 0A S 60901 DE201 0A S 60902 DE201 0A S 60903 DE201 0A S 60907 DE201 0A S 60907 DE201 0A S 60907 DE201 0A S 60909 DE201 0A S 60909 DE201 0A S 60909 DE201 0A S 60910 DE201 0A S 60911 DE201 0A S 60912 DE201 0A S 60913 DE201 0A S 60914 DE201 0A S 60915 DE201 0A S 60916 DE201 0A S 60917 DE201 0A S 60916 DE201 0A S 60917 DE202 0A	S 60817 DE302 0A S 60818 DE301 0A S 60819 DE301 0A S 60819 DE301 0A S 60820 DE302 0A S 60821 DE301 0A S 60822 DE302 0A S 60823 DE301 0A S 60823 DE301 0A S 60824 DE301 0A S 60825 DE301 0A S 60826 DE303 0A S 60826 DE303 0A S 60827 DE303 0A S 60828 DE303 0A	
	S 60913 DE201 0A S 60914 DE201 0A S 60915 DE201 0A S 60916 DE201 0A S 60917 DE201 0A S 60918 DE201 0A S 60918 DE201 0A S 77500 DE202 0A S 77507 DE202 0A S 77508 DE202 0A S 77510 DE202 0A	S 60829 DE303 0A S 60830 DE303 0A S 60831 DE303 0A S 60831 DE303 0A S 60832 DE303 0A S 60900 DE201 0A S 60901 DE201 0A S 60902 DE201 0A S 60903 DE201 0A S 60904 DE201 0A S 60905 DE201 0A S 60906 DE201 0A S 60907 DE201 0A S 60908 DE201 0A S 60909 DE201 0A S 60909 DE201 0A S 60908 DE201 0A S 60910 DE201 0A S 60910 DE201 0A S 60912 DE201 0A	

\$

· .

				3
WPREF/ OWNER VEH DESIGN CODE NO/SFX CODE	WPREF/ OWNER VEH DESIGN CODE NO/SFX CODE	₩ PREF/ OWNER VEH DESIGN CODE NO/SFX CODE	PREF/ OWNER VEH DESIGN CODE NO/SFX CODE	N PREF/ OWNER VEH DESIGN CODE NO/SFX CODE
$ \begin{array}{cccccccccccccccccccccccccccccccccccc$	$ \begin{array}{cccccccccccccccccccccccccccccccccccc$	E 40510 $GL402$ OA E 40511 $GL402$ OA E 40512 $GL402$ OA E 40513 $GL402$ OA E 40514 $GL402$ OA E 40515 $GL402$ OA SC 40516 $GL402$ OA SC 40516 $GL402$ OA SC 40517 $GL402$ OA SC 40519 $GL402$ OA SC 40520 $GL402$ OA SC 40520 $GL402$ OA W 41003 $GH102$ OA W 41004 $GH102$ OA W 41005 $GH102$ OA W 41006 $GH102$ OA W 41007 $GH102$ OA W 41010 $GH102$ OA W 41010 $GH102$ OA W 41013 $GH102$ OA W 41014 $GH102$ OA W 41017 $GH102$ OA W 41014 $GH102$ OA W 41022 $GH102$ OA W 41023 $GH102$ OA W 41023 $GH102$ OA W 41023 $GH102$ OA W 41024 $GH102$ OA W 41023 $GH102$ OA W 41024 $GH102$ OA W 41023 $GH102$ OA W 41024 $GH102$ <	W 41042 $GH102$ OA W 41043 $GH102$ OA W 41044 $GH102$ OA W 41045 $GH102$ OA W 41046 $GH102$ OA W 41047 $GH102$ OA W 41048 $GH102$ OA W 41049 $GH102$ OA W 41050 $GH102$ OA W 41051 $GH102$ OA W 41053 $GH102$ OA W 41055 $GH102$ OA W 41055 $GH102$ OA W 41055 $GH102$ OA W 41055 $GH102$ OA W 41056 $GH102$ OA E 41057 $GH102$ OA E 41067 $GH102$ OA E 41063 $GH102$ OA E 41064 $GH102$ OA E 41065 $GH102$ OA E 41066 $GH102$ OA E 41067 $GH102$ OA E 41067 $GH102$ OA E 41071 $GH102$ OA E 41073 $GH102$ OA E 41074 $GH102$ OA E 41077 $GH102$ OA E 41078 $GH102$ OA E 41076 $GH102$ OA E 41078 $GH102$ OA E 41078 $GH102$ OA	SC 41092 $GH102$ OA SC 41093 $GH102$ OA SC 41094 $GH102$ OA SC 41095 $GH102$ OA E 41097 $GH102$ OA E 41097 $GH102$ OA E 41099 $GH102$ OA E 41099 $GH102$ OA E 41099 $GH102$ OA E 41100 $GH102$ OA E 41103 $GH102$ OA E 41103 $GH102$ OA E 41103 $GH102$ OA E 41103 $GH102$ OA E 41104 $GH102$ OA E 41105 $GH102$ OA E 41107 $GH102$ OA E 41109 $GH102$ OA E 41107 $GH102$ OA E 41110 $GH102$ OA E 41113 $GH102$ OA E 41113 $GH102$ OA E 41114 $GH102$ OA E 41115 $GH102$ OA E 41112 $GH102$ OA E 41112 $GH102$ OA E 41112 $GH102$ OA E 41113 $GH102$ OA E 41114 $GH102$ OA M 41123 $GH102$ OB W 41124 $GH102$ OB W 41125 $GH102$ <td< td=""></td<>

× 1

-

A
4
·

PREF/ OWNER VEH DESIGN CODE NO/SFX CODE	PREF/ OWNER VEH DESIGN CODE NO/SFX CODE	PREF/ OWNER VEH DESIGN CODE NO/SFX CODE	N PREF∕ OWNER VEH DESIGN CODE NO∕SFX CODE	PREF/ OWNER VEH DESIGN CODE NO/SFX CODE
$ \begin{array}{cccccccccccccccccccccccccccccccccccc$	$ \begin{array}{c} W & 42028 & GH202 & OB \\ W & 42029 & GH202 & OB \\ W & 42030 & GH202 & OB \\ W & 42031 & GH202 & OB \\ W & 42033 & GH202 & OB \\ W & 42034 & GH202 & OB \\ W & 42035 & GH202 & OB \\ W & 42035 & GH202 & OB \\ W & 42036 & GH202 & OB \\ W & 42037 & GH202 & OB \\ W & 42038 & GH202 & OB \\ W & 42040 & GH202 & OB \\ W & 42040 & GH202 & OB \\ W & 42041 & GH202 & OB \\ W & 42042 & GH202 & OB \\ W & 42043 & GH202 & OB \\ W & 42044 & GH202 & OB \\ W & 42044 & GH202 & OB \\ W & 42045 & GH202 & OB \\ W & 42054 & GH202 & OB \\ W & 42055 & GH202 & OB \\ W & 42056 & GH202 & OB \\ W & 42065 & GH202 & OB \\ W & 42066 & GH202 & OB \\ W & 42077 & GH202 & OB $	$ \begin{array}{cccccccccccccccccccccccccccccccccccc$	$ \begin{array}{llllllllllllllllllllllllllllllllllll$	$ \begin{array}{cccccccccccccccccccccccccccccccccccc$

Original © BRB Residuary Ltd

(visit http://www.barrowmoremrg.co.uk)

X

PREF/ OWNER VEH DESIGN CODE NO/SFX CODE	₩ PREF/ OWNER VEH DESIGN CODE NO/SFX CODE	PREF/ OWNER VEH DESIGN CODE NO/SFX CODE	PREF/ OWNER VEH DESIGN Code No/SFX Code	PREF/ OWNER VEH DESIGN CODE NO/SFX CODE
$ \begin{array}{c} E & 42228 & GH202 & 0B \\ E & 42229 & GH202 & 0B \\ E & 42230 & GH202 & 0B \\ E & 42231 & GH202 & 0B \\ E & 42232 & GH202 & 0B \\ E & 42233 & GH202 & 0B \\ E & 42234 & GH202 & 0B \\ E & 42235 & GH202 & 0B \\ E & 42236 & GH202 & 0B \\ E & 42236 & GH202 & 0B \\ E & 42239 & GH202 & 0B \\ E & 42240 & GH202 & 0B \\ E & 42240 & GH202 & 0B \\ E & 42241 & GH202 & 0B \\ E & 42242 & GH202 & 0B \\ E & 42242 & GH202 & 0B \\ E & 42242 & GH202 & 0B \\ E & 42243 & GH202 & 0B \\ E & 42244 & GH202 & 0B \\ E & 42245 & GH202 & 0B \\ E & 42245 & GH202 & 0B \\ E & 42244 & GH202 & 0B \\ E & 42245 & GH202 & 0B \\ E & 42250 & GH202 & 0B \\ E & 42250 & GH202 & 0C \\ W & 42255 & GH202 & 0C \\ W & 42255 & GH202 & 0C \\ W & 42255 & GH202 & 0C \\ W & 42256 & GH202 & 0C \\ W & 42256 & GH202 & 0C \\ W & 42256 & GH202 & 0C \\ W & 42266 & GH202 & 0C \\ W & 42267 & GH202 & 0C \\ W & 42271 & GH202 & 0C \\ W & 42271 & GH202 & 0C \\ W & 42274 & GH202 & 0C \\ W & 42276 & GH202 & 0C \\ W & 42277 & GH202 & 0C \\ W & 42277 & GH202 & 0C \\ W & 42276 & GH202 & 0C \\ W & 42276 & GH202 & 0C \\ W & 42277 & G$	$\begin{array}{c} \text{CODE} \ \text{ROFSTA} \ \text{CODE} \\ \hline \text{W} \ 42278 \ \text{GH202} \ 0\text{C} \\ \hline \text{W} \ 42280 \ \text{GH202} \ 0\text{C} \\ \hline \text{W} \ 42281 \ \text{GH202} \ 0\text{C} \\ \hline \text{W} \ 42282 \ \text{GH202} \ 0\text{C} \\ \hline \text{W} \ 42283 \ \text{GH202} \ 0\text{C} \\ \hline \text{W} \ 42284 \ \text{GH202} \ 0\text{C} \\ \hline \text{W} \ 42285 \ \text{GH202} \ 0\text{C} \\ \hline \text{W} \ 42286 \ \text{GH202} \ 0\text{C} \\ \hline \text{W} \ 42288 \ \text{GH202} \ 0\text{C} \\ \hline \text{W} \ 42288 \ \text{GH202} \ 0\text{C} \\ \hline \text{W} \ 42289 \ \text{GH202} \ 0\text{C} \\ \hline \text{W} \ 42290 \ \text{GH202} \ 0\text{C} \\ \hline \text{W} \ 42291 \ \text{GH202} \ 0\text{C} \\ \hline \text{W} \ 42292 \ \text{GH202} \ 0\text{C} \\ \hline \text{W} \ 42292 \ \text{GH202} \ 0\text{C} \\ \hline \text{W} \ 42293 \ \text{GH202} \ 0\text{C} \\ \hline \text{W} \ 42295 \ \text{GH202} \ 0\text{C} \\ \hline \text{W} \ 42295 \ \text{GH202} \ 0\text{C} \\ \hline \text{W} \ 42295 \ \text{GH202} \ 0\text{C} \\ \hline \text{W} \ 42297 \ \text{GH202} \ 0\text{C} \\ \hline \text{W} \ 42298 \ \text{GH202} \ 0\text{C} \\ \hline \text{W} \ 42299 \ \text{GH202} \ 0\text{C} \\ \hline \text{W} \ 42299 \ \text{GH202} \ 0\text{C} \\ \hline \text{W} \ 42299 \ \text{GH202} \ 0\text{C} \\ \hline \text{W} \ 42299 \ \text{GH202} \ 0\text{C} \\ \hline \text{W} \ 42290 \ \text{GH202} \ 0\text{C} \\ \hline \text{W} \ 42290 \ \text{GH202} \ 0\text{C} \\ \hline \text{W} \ 42290 \ \text{GH202} \ 0\text{C} \\ \hline \text{W} \ 42300 \ \text{GH202} \ 0\text{C} \\ \hline \text{W} \ 42301 \ \text{GH202} \ 0\text{C} \\ \hline \text{W} \ 42302 \ \text{GH202} \ 0\text{C} \\ \hline \text{W} \ 43003 \ \text{GB502} \ 0\text{A} \\ \hline \text{W} \ 43004 \ \text{GB502} \ 0\text{A} \\ \hline \text{W} \ 43005 \ \text{GB502} \ 0\text{A} \\ \hline \text{W} \ 43006 \ \text{GB502} \ 0\text{A} \\ \hline \text{W} \ 43007 \ \text{GB502} \ 0\text{A} \\ \hline \text{W} \ 43011 \ \text{GB502} \ 0\text{A} \\ \hline \text{W} \ 43013 \ \text{GB502} \ 0\text{A} \\ \hline \text{W} \ 43013 \ \text{GB502} \ 0\text{A} \\ \hline \text{W} \ 43014 \ \text{GB502} \ 0\text{A} \\ \hline \text{W} \ 43013 \ \text{GB502} \ 0\text{A} \\ \hline \text{W} \ 43014 \ \text{GB502} \ 0\text{A} \\ \hline \text{W} \ 43013 \ \text{GB502} \ 0\text{A} \\ \hline \text{W} \ 43014 \ \text{GB502} \ 0\text{A} \\ \hline \text{W} \ 43018 \ \text{GB502} \ 0\text{A} \\ \hline \text{W} \ 43018 \ \text{GB502} \ 0\text{A} \\ \hline \text{W} \ 43023 \ \text{GB502} \ 0\text{A} \\ \hline \text{W} \ 43023 \ \text{GB502} \ 0\text{A} \\ \hline \text{W} \ 43023 \ \text{GB502} \ 0\text{A} \\ \hline \text{W} \ 43023 \ \text{GB502} \ 0\text{A} \\ \hline \text{W} \ 43023 \ \text{GB502} \ 0\text{A} \\ \hline \text{W} \ 43023 \ \text{GB502} \ 0\text{A} \\ \hline \text{W} \ 43023 \ \text{GB502} \ 0\text{A} \\ \hline \text{W} \ 43023 \ \text{GB502} \ 0\text{A} \\ \hline \text{W} \ 43023 \ \text{GB502} \ 0\text{A} \\ \hline \text{W} \ 43023 \ \text{GB502} \$	W 43024 GB502 0A W 43025 GB502 0A W 43025 GB502 0A W 43026 GB502 0A W 43027 GB502 0A W 43028 GB502 0A W 43029 GB502 0A W 43030 GB502 0A W 43031 GB502 0A W 43033 GB502 0A W 43033 GB502 0A W 43034 GB502 0A W 43035 GB502 0A W 43036 GB502 0A W 43037 GB502 0A W 43038 GB502 0A W 43040 GB502 0A W 43043 GB502 0A W 43043 GB502 0A W 43043 GB502 0A W 43043 GB502 0A <td< td=""><td>E$43074$$6B502$$0AE43075$$6B502$$0AE43075$$6B502$$0AE43076$$6B502$$0AE43077$$6B502$$0AE43079$$6B502$$0AE43079$$6B502$$0AE43080$$6B502$$0AE43081$$6B502$$0AE43083$$6B502$$0AE43083$$6B502$$0AE43083$$6B502$$0AE43084$$6B502$$0AE43085$$6B502$$0ASC43084$$6B502$$0ASC43087$$6B502$$0ASC43087$$6B502$$0ASC43099$$6B502$$0ASC43099$$6B502$$0ASC43094$$6B502$$0ASC43093$$6B502$$0ASC43094$$6B502$$0ASC43097$$6B502$$0AE43107$$6B502$$0AE43103$$6B502$$0AE43104$$6B502$$0AE43104$$6B502$$0AE43107$$6B502$$0AE43107$$6B502$$0AE43107$$6B502$$0AE43107$$6B502$$0AE43107$$6B502$<td>W 43124 GB502 OA W 43125 GB502 OA W 43126 GB502 OA W 43126 GB502 OA W 43127 GB502 OA W 43128 GB502 OA W 43129 GB502 OA W 43131 GB502 OA W 43131 GB502 OA W 43133 GB502 OA W 43133 GB502 OA W 43135 GB502 OA W 43136 GB502 OA W 43137 GB502 OA W 43138 GB502 OA W 43140 GB502 OA W 43141 GB502 OA W 43143 GB502 OA W 43145 GB502 OA W 43143 GB502</td></td></td<>	E 43074 $6B502$ $0A$ E 43075 $6B502$ $0A$ E 43075 $6B502$ $0A$ E 43076 $6B502$ $0A$ E 43077 $6B502$ $0A$ E 43079 $6B502$ $0A$ E 43079 $6B502$ $0A$ E 43080 $6B502$ $0A$ E 43081 $6B502$ $0A$ E 43083 $6B502$ $0A$ E 43083 $6B502$ $0A$ E 43083 $6B502$ $0A$ E 43084 $6B502$ $0A$ E 43085 $6B502$ $0A$ SC 43084 $6B502$ $0A$ SC 43087 $6B502$ $0A$ SC 43087 $6B502$ $0A$ SC 43099 $6B502$ $0A$ SC 43099 $6B502$ $0A$ SC 43094 $6B502$ $0A$ SC 43093 $6B502$ $0A$ SC 43094 $6B502$ $0A$ SC 43097 $6B502$ $0A$ E 43107 $6B502$ $0A$ E 43103 $6B502$ $0A$ E 43104 $6B502$ $0A$ E 43104 $6B502$ $0A$ E 43107 $6B502$ <td>W 43124 GB502 OA W 43125 GB502 OA W 43126 GB502 OA W 43126 GB502 OA W 43127 GB502 OA W 43128 GB502 OA W 43129 GB502 OA W 43131 GB502 OA W 43131 GB502 OA W 43133 GB502 OA W 43133 GB502 OA W 43135 GB502 OA W 43136 GB502 OA W 43137 GB502 OA W 43138 GB502 OA W 43140 GB502 OA W 43141 GB502 OA W 43143 GB502 OA W 43145 GB502 OA W 43143 GB502</td>	W 43124 GB502 OA W 43125 GB502 OA W 43126 GB502 OA W 43126 GB502 OA W 43127 GB502 OA W 43128 GB502 OA W 43129 GB502 OA W 43131 GB502 OA W 43131 GB502 OA W 43133 GB502 OA W 43133 GB502 OA W 43135 GB502 OA W 43136 GB502 OA W 43137 GB502 OA W 43138 GB502 OA W 43140 GB502 OA W 43141 GB502 OA W 43143 GB502 OA W 43145 GB502 OA W 43143 GB502

.....

5

đ 1

6			N	
S OWNER VEH DESIGN CODE NO/SFX CODE	PREF/ Owner Veh Code No/Sfx	DESIGN Code	PREF/ OWNER VEH CODE NO/SFX	DESIGN Code
W 43174 GB503 OA W 43175 GB503 OA W 43176 GB503 OA W 43177 GB503 OA W 43177 GB503 OA W 43177 GB503 OA W 43178 GB503 OA W 43180 GB503 OA W 43181 GB503 OA W 43181 GB503 OA W 43182 GB503 OA W 43184 GB503 OA W 43184 GB503 OA W 43184 GB503 OA W 43186 GB503 OA W 43187 G3503 OA W 43187 G3503 OA W 43187 GB503 OA W 43187 G3503 OA W 43187 G3503 OA W 43180 GB503 OA <td< th=""><td>$\begin{array}{c} W & 44034 \\ W & 44035 \\ W & 44036 \\ W & 44036 \\ W & 44037 \\ W & 44038 \\ W & 44038 \\ W & 44039 \\ W & 44039 \\ W & 44041 \\ G & G \\ W & 44041 \\ G & G \\ H & H & H \\ H & H & H \\ H & H & H & H \\ H & H & H \\ H & H & H \\ H & H & H & H \\ H & H \\ H & H & H \\ H \\ H & H \\ H \\ H & H \\ H$</td><td>GJ201 0A GJ201 0A</td><td>W 44083 W 44084 W 44085 W 44086 W 44087 W 44088 W 44089 W 44090</td><td>GJ201 0A GJ201 0A GJ201 0A GJ201 0A GJ201 0A GJ201 0A GJ201 0A</td></td<>	$ \begin{array}{c} W & 44034 \\ W & 44035 \\ W & 44036 \\ W & 44036 \\ W & 44037 \\ W & 44038 \\ W & 44038 \\ W & 44039 \\ W & 44039 \\ W & 44041 \\ G & G \\ W & 44041 \\ G & G \\ H & H & H \\ H & H & H \\ H & H & H & H \\ H & H & H \\ H & H & H \\ H & H & H & H \\ H & H \\ H & H & H \\ H \\ H & H \\ H \\ H & H \\ H$	GJ201 0A GJ201 0A	W 44083 W 44084 W 44085 W 44086 W 44087 W 44088 W 44089 W 44090	GJ201 0A GJ201 0A GJ201 0A GJ201 0A GJ201 0A GJ201 0A GJ201 0A

Original © BRB Residuary Ltd

2

(visit http://www.barrowmoremrg.co.uk)

VEHICLE DIAGRAM BOOK Nº 230

FOR

Diesel Electric Multiple Unit Trains (Including H.S.T.)

Original © BRB Residuary Ltd

Original diagrams courtesy of Eddie Knorn. This PDF copy by J.D. Faulkner, 2012

	(
	ſ

Original diagrams courtesy of Eddie Knorn. This PDF copy by J.D. Faulkner, 2012

(visit http://www.barrowmoremrg.co.uk)

-

SUMMARY OF CONTENTS

NOTE: - The contents of this book are arranged in alphabetical order, according to vehicle DESIGN CODE

DA Driving Motor Second

- DB Driving Motor Brake Second
- DE Driving Trailer Second
- DE Driving Trailer Composite
- DH Trailer Second
- DH Trailer Composite

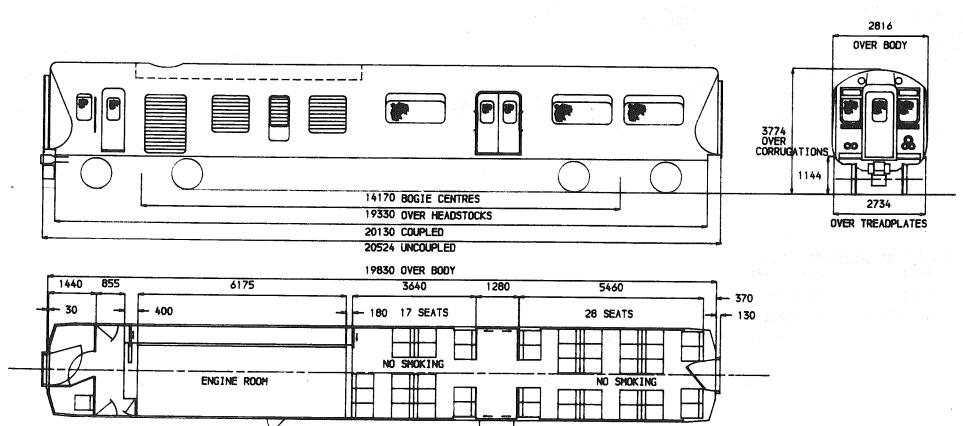
- GB Driving Motor Brake HST
- GH Trailer First HST
- GH Trailer Second HST
- GJ Trailer Guards Second HST
- GK Trailer Restaurant Second with Buffet HST
- GK Trailer Restaurant Unclassed with Buffet HST
- GL Trailer Restaurant Unclassed with Kitchen HST

DRIVING MOTOR SECOND

CLASS 210

DMS





1010

THROUGHVAY

SEATS TOILETS COMPARTMENTS GUARDS COMPARTMENTS VENTILATION CATERING EQUIPMENT

1

CAB WHEN TRAILING PRESSURE

45

ISSUE DATE 1 SEP' 80



BRAKES BOGIE/SUSPENSION BODY CONSTRUCTION COUPLINGS TRAIN HEATING MAX.SPEED M.P.H. MIN.RAD.CURVE CHAINS LIGHTING TARE WEIGHT TONNES GANGWAYS

A.V.S. TRAIN COMMUNICATION BUFFERS

BASIC TYPE

ELECTRO-PNEUMATIC (VESTCODE) BP 200 & BP 20b (ONE OF EACH) STEEL AUTOMATIC TIGHTLOCK OUTER END-BAR INNER END ELECTRIC (BR) VITH PRESSURE VENTILATION & HEATING 90 3.5

FLUORESCENT & TUNGSTEN 62

CENTRALLY SUPPORTED-SWIVELLING-FLEXIBLE DIAPHRAGM-STEEL FACE PLATE OUTER END-FLEXIBLE DIAPHRAGM/RIGID (GRP) INNER END FITTED DRIVER/GUARD & PUBLIC ADDRESS NOT FITTED

TRACTION DATA FOR MULTIPLE UNITS

DEMU-BUILDER	BR DERBY-PROTOTYPE
ENGINE	MTU PT.NO.12V396TC12-12 CYL-V CONFIGURATION-1100 HP
TRACTION MOTORS	4 X 250 HP (187 kW) GEC
ALTERNATOR	GEC TYPE G563AZ-OUTPUT 670 AMPS 1225 VOLTS

BASIC TYPE

DA 201 0A

VARIANTS

NONE

Original © BRB Residuary Ltd

ALTERNATIVES

DRIVING MOTOR BRAKE SECOND

CLASS 201

DMBS



6 -OL OVER GUTTERS ź Ni, 4 A. a 1 1 4 14 Ø Å. ¢ 44 ð ÿ B - 21 OVER COMMODE HANDLES QVER 6 <u>12-6</u> 90r 38 12'-3 TO वा Ň OVER ANDLA 8'9 8'-9' STEPBOARDS 40 - 0 BOGIE CENTRES 9'-0 OVER 56-11 OVER HEADSTOCKS STEPSOARDS. LOGAGE & ŝ GUARDS COM ENGINE BOOM 4-21 19-31 18' - JOż 58-0'OVER BODY

SEATS TOILETS COMPARTMENTS GUARDS COMPARTMENTS VENTILATION CATERING EQUIPMENT

22

Original diagrams courtesy of Eddie Knorn. This PDF copy by J.D. Faulkner, 2012

(visit http://www.barrowmoremrg.co.uk)

DATE

DEC' 81

ISSUE

3

ORIGINAL DIAGRAMS FOR REFERENCE.-BR 650

Original © BRB Residuary Ltd

-

1 1

DB 201

BRAKES BOGIE/SUSPENSION BODY CONSTRUCTION COUPLINGS

TRAIN HEATING MAX.SPEED M.P.H. MIN.RAD.CURVE CHAINS LIGHTING TARE VEIGHT TONNES GANGWAYS A.V.S. TRAIN COMMUNICATION BUFFERS ENGINE

BASIC TYPE

ELECTRO-PNEUMATIC S.R.MK 4 POVERED & UNPOVERED (ONE OF EACH) STEEL AUTOMATIC DROPHEAD (BUCKEYE) OUTER END-AUTOMATIC SOLID SHANK (ALLIANCE NO.2) INNER END ELECTRIC (BR) 75 3.5 TUNGSTEN 55 EXPRESS ELECTRIC-INNER END ONLY NOT FITTED NOT FITTED RETRACTABLE SPINDLE-559 X 356 OVAL OUTER END ONLY 500 HP

DRIVER/GUARD

ALTERNATIVES

TRACTION DATA FOR MULTIPLE UNITS


DEMU-BUILDER	BR EASTLEIGH	
ENGINE	ENGLISH ELECTRIC 4 CYL.TYPE 4SRKT MK 11 OF 500 OR 600 HP AT 850 RPM-SE	E VARIANTS
TRACTION MOTORS	2-NOSE SUSPENDED-AXLE HUNG	
GENERATOR	ENGLISH ELECTRIC TYPE 824	

BASIC TYPE

DB 201 0A

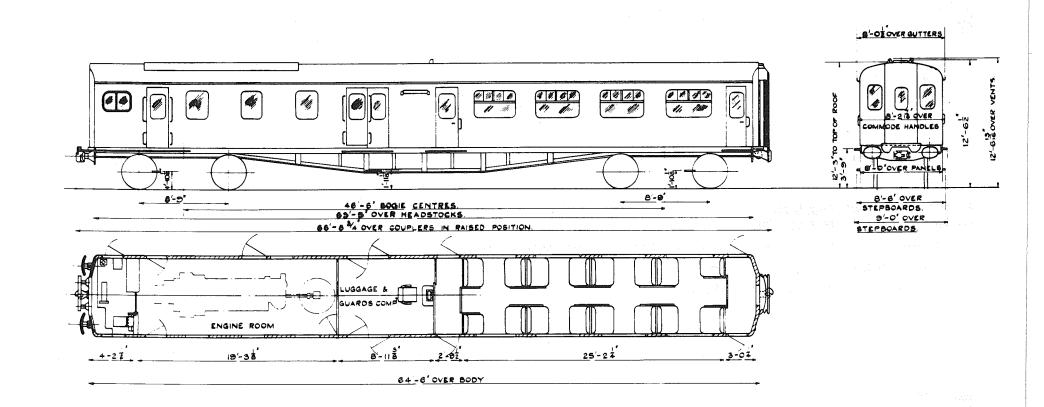
VARIANTS

OB 600 HP ENGINE. OC DRIVER/GUARD COMMUNICATION. DRIVING MOTOR BRAKE SECOND



DMBS

DB 202



SEATS TOILETS COMPARTMENTS GUARDS COMPARTMENTS VENTILATION CATERING EQUIPMENT

30

1

Original © BRB Residuary Ltd

1

\$

Original diagrams courtesy of Eddie Knorn. This PDF copy by J.D. Faulkner, 2012

(visit http://www.barrowmoremrg.co.uk)

DATE Dec' 81

BR 651

ISSUE 3

ORIGINAL DIAGRAMS FOR REFERENCE,-



BASIC TYPE

BRAKES BOGIE/SUSPENSION BODY CONSTRUCTION COUPLINGS

TRAIN HEATING MAX. SPEED M.P.H. MIN.RAD.CURVE CHAINS LIGHTING TARE VEIGHT TONNES GANGWAYS A.V.S. TRAIN COMMUNICATION BUFFERS ELECTRO-PNEUMATIC S.R.MK 4 POVERED & UNPOVERED (ONE OF EACH) STEEL AUTOMATIC DROPHEAD (BUCKEYE) OUTER END-AUTOMATIC SOLID SHANK (ALLIANCE NO.2) INNER END ELECTRIC (BR) 75 3.5 TUNGSTEN 56 EXPRESS ELECTRIC-INNER END ONLY NOT FITTED DRIVER/GUARD RETRACTABLE SPINDLE (559 X 356 OVAL) OUTER END ONLY

TRACTION DATA FOR MULTIPLE UNITS

 DEMU-BUILDER
 BR EASTLEIGH

 ENGINE
 ENGLISH ELECTRIC 4 CYL.TYPE 4SRKT MK 11 OF 500 HP AT 850 RPM

 TRACTION MOTORS
 2-NOSE SUSPENDED-AXLE HUNG

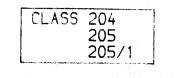
 GENERATOR
 ENGLISH ELECTRIC TYPE 824

BASIC TYPE

DB 202 0A

VARIANTS NONE ALTERNATIVES

DRIVING MOTOR BRAKE SECOND



DMBS



99 F 1 ø * P.h. 39 3612 OVER REMOVEABLE ROOF 3772 Over Roof 3861 OVER ALL 327 1295 1295 1295 1295 2819 14173 BOGIE CENTRES OVERALL 19329 OVER HEADSTOCKS 20339 OVER COUPLERS IN RAISED POSITION 1283

SEATS TOILETS COMPARTMENTS GUARDS COMPARTMENTS VENTILATION CATERING EQUIPMENT

- 106

Ľ

JE

d

DRIVER

52 -1 GUARD

52

LUGGAGE COMP

4406

19507 OVER BODY

ENGINE ROOM

5871

ORIGINAL DIAGRAMS FOR REFERENCE,-BR 652

 ISSUE
 DATE

 2
 DEC'81

 (visit http://www.barrowmoremrg.co.uk)

Original © BRB Residuary Ltd

Original diagrams courtesy of Eddie Knorn. This PDF copy by J.D. Faulkner, 2012

1918

1918

1908

1908

DB 203

BASIC TYPE

BRAKES BOGIE/SUSPENSION BODY CONSTRUCTION COUPLINGS

TRAIN HEATING MAX.SPEED M.P.H. MIN.RAD.CURVE CHAINS LIGHTING TARE VEIGHT TONNES GANGVAYS A.V.S. TRAIN COMMUNICATION BUFFERS ELECTRO-PNEUMATIC S.R.MK 4 POWERED & UNPOWERED (ONE OF EACH) STEEL AUTOMATIC DROPHEAD (BUCKEYE) OUTER END-AUTOMATIC SOLID SHANK (ALLIANCE NO.2) INNER END ELECTRIC (BR) 75 3.5 ELECTRIC 57 NOT FITTED FITTED NOT FITTED NOT FITTED RETRACTABLE SPINDLE-559 X 356 OVAL OUTER END ONLY

ALTERNATIVES

FLUORESCENT & TUNGSTEN

TRACTION DATA FOR MULTIPLE UNITS

DEMU-BUILDER	BR EASTLEIGH	
ENGINE	ENGLISH ELECTRIC 4 CYL. TYPE 4SRKT MK 11 OF 600 HP AT 850 RPM	1
TRACTION MOTORS	2-NOSE SUSPENDED-AXLE HUNG	
GENERATOR	ENGLISH ELECTRIC TYPE 824	

BASIC TYPE DB 203 0A

À.

VARIANTS

1C CLASS 205/1-PROTOTYPE REFURBISHED VEHICLE-FLUORESCENT & TUNGSTEN LIGHTING.

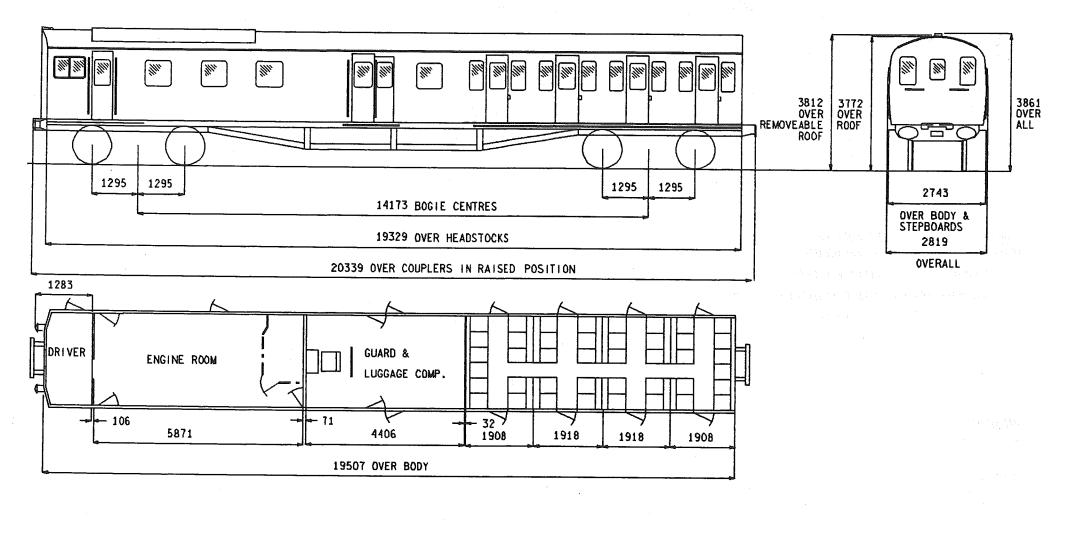
1

DRIVING MOTOR BRAKE SECOND

CLASS 205

DMBS

DB 204



SEATS	
TOILETS	
COMPARTMENTS	
GUARDS COMPARTMENTS	
VENTILATION	
CATERING EQUIPMENT	

42

1

ORIGINAL DIAGRAMS FOR REFERENCE: BR 656

I SSUE 3 DATE DEC 85



BASIC TYPE

BRAKES BOGIE/SUSPENSION BODY CONSTRUCTION COUPLINGS

TRAIN HEATING MAX.SPEED M.P.H. MIN.RAD.CURVE CHAINS LIGHTING TARE WEIGHT TONNES GANGWAYS A.W.S. TRAIN COMMUNICATION BUFFERS ELECTRO-PNEUMATIC S.R.MK 4 POWERED & UNPOWERED(ONE OF EACH) STEEL AUTOMATIC DROPHEAD(BUCKEYE)OUTER END-AUTOMATIC SOLID SHANK (ALLIANCE NO.2)INNER END ELECTRIC(BR) 75 3.5 TUNGSTEN 32.5 NOT FITTED FITTED NOT FITTED RETRACTABLE SPINDLE-559 X 356 OVAL OUTER END ONLY

TRACTION DATA FOR MULTIPLE UNITS

DEMU-BUILDER BR EASTLEIGH ENGINE ENGLISH ELECTRIC 4 CYL.TYPE 4SRKT MK 11 OF 600 HP AT 850 RPM TRACTION MOTORS 2-NOSE SUSPENDED-AXLE HUNG

GENERATOR ENGLISH ELECTRIC TYPE 824

BASIC TYPE

DB 204 OA

VARIANTS

NONE

(visit http://www.barrowmoremrg.co.uk)

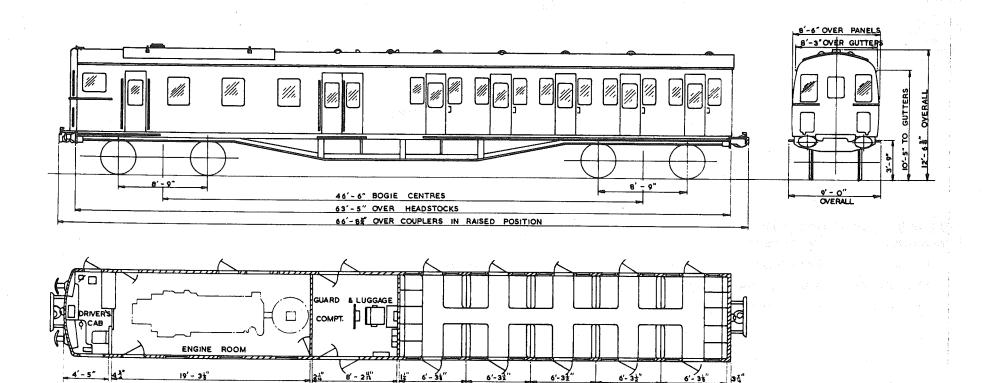
ALTERNATIVES

DRIVING MOTOR BRAKE SECOND

CLASS 207

DMBS

DB 205



SEATS TOILETS COMPARTMENTS GUARDS COMPARTMENTS VENTILATION CATERING EQUIPMENT

42

ORIGINAL DIAGRAMS FOR REFERENCE,-BR 655

ISSUE DATE 1 SEP'80

A.

Original diagrams courtesy of Eddie Knorn. This PDF copy by J.D. Faulkner, 2012

64'-2" OVER BODY FRAMING

DB 205

BASIC TYPE

ALTERNATIVES

BRAKES BOGIE/SUSPENSION BODY CONSTRUCTION COUPLINGS

TRAIN HEATING MAX.SPEED M.P.H. MIN.RAD.CURVE CHAINS LIGHTING TARE WEIGHT TONNES GANGVAYS A.V.S. TRAIN COMMUNICATION BUFFERS ELECTRO_PNEUMATIC S.R.MK 3A POVERED & UNPOVERED (ONE OF EACH) STEEL AUTOMATIC DROPHEAD (BUCKEYE) OUTER END_AUTOMATIC SOLID SHANK (ALLIANCE NO.2) INNER END ELECTRIC (BR) 75 3.5 ELECTRIC 57 NOT FITTED FITTED NOT FITTED RETRACTABLE SPINDLE-559 X 356 OVAL OUTER END ONLY

TRACTION DATA FOR MULTIPLE UNITS

DEMU-BUILDER	BR EASTLEIGH
ENGINE	ENGLISH ELECTRIC 4 CYL. TYPE 4SRKT MK 11 OF 600 HP AT 850 RPM
TRACTION MOTORS	2-NOSE SUSPENDED-AXLE HUNG
05450 1 700	

GENERATOR ENGLISH ELECTRIC TYPE 824

BASIC TYPE

DB 205 0A

VARIANTS

NONE

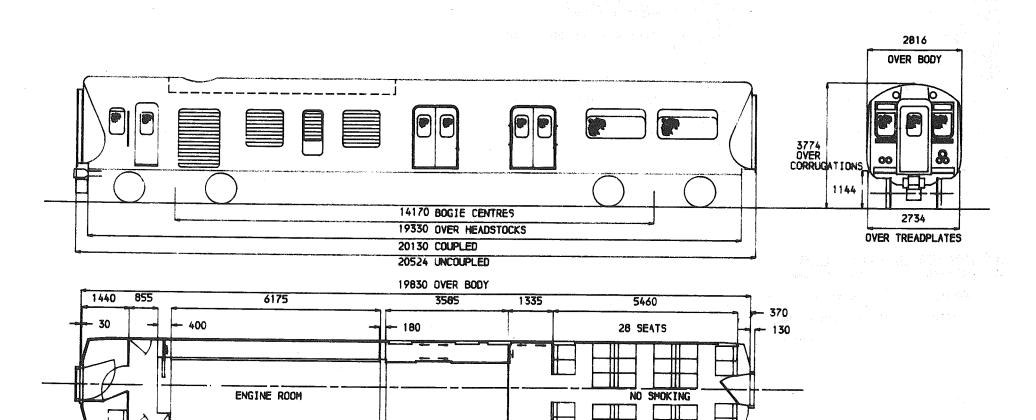
ĸ

DRIVING MOTOR BRAKE SECOND

CLASS 210

DMBS

DB 206



1010

THROUGHWAY

SEATS TOILETS COMPARTMENTS GUARDS COMPARTMENTS VENTILATION CATERING EQUIPMENT

*

28 -CAB WHEN TRAILING PRESSURE

ISSUE DATE 2 AUG'82

1010

THROUGHNAY



BASIC TYPE

BRAKES BOGIE/SUSPENSION BODY CONSTRUCTION COUPLINGS TRAIN HEATING MAX.SPEED M.P.H. MIN.RAD.CURVE CHAINS LIGHTING TARE VEIGHT TONNES GANGVAYS

A.W.S. TRAIN COMMUNICATION BUFFERS ELECTRO-PNEUMATIC (VESTCODE) BP20m & BP20b (ONE OF FACH) STEEL AUTOMATIC TIGHTLOCK OUTER END-BAR INNER END ELECTRIC (BR) WITH PRESSURE VENTILATION & HEATING 90 3.5 FLUORFSCENT & TUNGSTEN 62 CENTRALLY SUPPORTED-SVIVELLING-FLEXIBLE DIAPHRAGM-STEEL FACE PLATE OUTER END-FLEXIBLE DIAPHRAGM/RIGID (GRP) INNER END FITTED DRIVER/GUARD & PUBLIC ADDRESS NOT FITTED

TRACTION DATA FOR MULTIPLE UNITS

DEMU-BUILDER	BR DERBY-PROTOTYPE
FNGINE	PAXMAN PT.NO.6RP200-6 CYL.IN LINE-1100 HP
TRACTION MOTORS	4 X 250 HP BRUSH
ALTERNATOR	BRUSH BA1002A-OUTPUT 670 AMPS 1240 VOLTS

BASIC TYPE

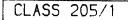
DB 206 0A

VARIANTS NONE

NUNC

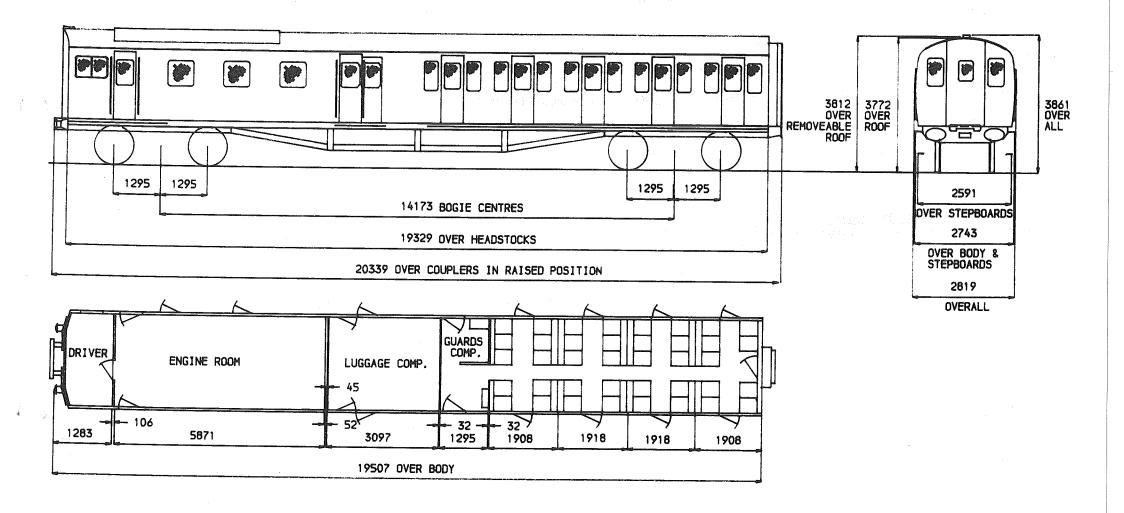
ALTERNATIVES

DRIVING MOTOR BRAKE SECOND



DMBS

DB 207



SEATS TOILETS	• 39
COMPARTMENTS GUARDS COMPARTMENTS	
VENTILATION	-
CATERING EQUIPMENT	-

DATE SEP' 80 ISSUE 1

DB 207

BASIC TYPE

TRAIN HEATING MAX.SPEED M.P.H. MIN.RAD.CURVE CHAINS LIGHTING TARE VEIGHT TONNES GANGWAYS A.V.S. TRAIN COMMUNICATION BUFFERS

BRAKES BOGIE/SUSPENSION BODY CONSTRUCTION COUPLINGS

ELECTRO-PNEUMATIC S.R.MK 4 POVERED & UNPOVERED (ONE OF EACH) STEEL
AUTOMATIC DROPHEAD (BUCKEYE) OUTER END-AUTOMATIC SOLID SHANK (ALLIANCE NO.2) INNER END ELECTRIC (BR)
75 3.5
FLUORESCENT & TUNGSTEN 57
PULLMAN WITH RIGID (GRP) INNER PANELS-INNER END ONLY FITTED NOT FITTED
RETRACTABLE SPINDLE (559X356 OVAL) OUTER END ONLY

TRACTION DATA FOR MULTIPLE UNITS

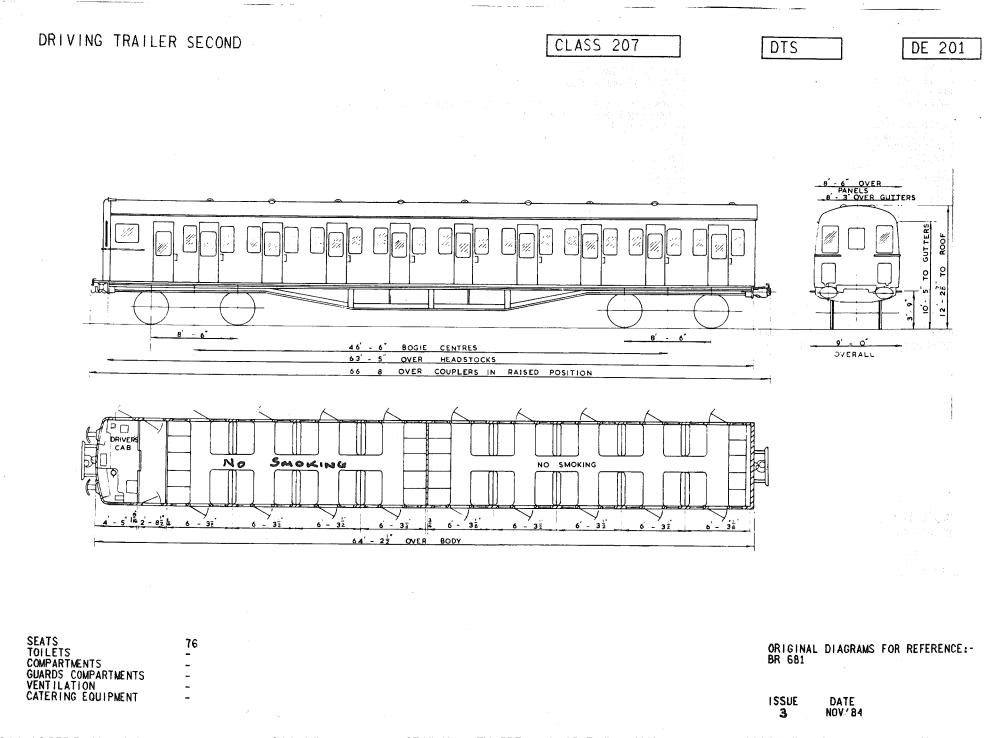
DEMU-BUILDER BR EASTLIEGH - REFURBISHED 1980 (PROTOTYPE)

BASIC TYPE DB 207 0A

VARIANTS NONE •

.

ALTERNATIVES



Original © BRB Residuary Ltd

Original diagrams courtesy of Eddie Knorn. This PDF copy by J.D. Faulkner, 2012

DE 201

BASIC TYPE

ALTERNATIVES

BRAKES BOGIE/SUSPENSION BODY CONSTRUCTION COUPLINGS

TRAIN HEATING MAX.SPEED M.P.H. MIN.RAD.CURVE CHAINS LIGHTING TARE WEIGHT TONNES GANGWAYS A.W.S. TRAIN COMMUNICATION BUFFERS ELECTRO-PNEUMATIC S.R.MK 3A UNPOWERED STEEL AUTOMATIC DROPHEAD(BUCKEYE)OUTER END-AUTOMATIC SOLID SHANK (ALLIANCE NO.2)INNER END ELECTRIC(BR) 75 3.5 TUNGSTEN 31.5 NOT FITTED FITTED NOT FITTED NOT FITTED RETRACTABLE SPINDLE-559 X 356 OVAL OUTER END ONLY

TRACTION DATA FOR MULTIPLE UNITS

DEMU-BUILDER BR EASTLEIGH

BASIC TYPE DE 201 OA

VARIANTS None

DRIVING TRAILER SECOND (LUGGAGE) DTS CLASS 204 DE 202 \$ \$ 3812 OVER REMOVEABLE ROOF 3861 Over All 3772 OVER ROOF 5 1295 1295 1295 1295 2819 14173 BOGIE CENTRES OVERALL 19329 OVER HEADSTOCKS 20339 OVER COUPLERS IN RAISED POSITION 1283 DR I VER N.S 125 NS NS 2 5 NS Þ $\overline{\mathbf{v}}$ 5791 APPROX LUGGAGE COMPARTMENT 19495 OVER BODY

SEATS TOILETS COMPARTMENTS LUGGAGE COMPARTMENTS VENTILATION CATERING EQUIPMENT

66 2 PLUS SALOON

1

ISSUE DATE 4 NOV 84

Original © BRB Residuary Ltd

Original diagrams courtesy of Eddie Knorn. This PDF copy by J.D. Faulkner, 2012



BASIC TYPE

BRAKES BOGIE/SUSPENSION BODY CONSTRUCTION COUPLINGS

TRAIN HEATING MAX.SPEED M.P.H. MIN.RAD.CURVE CHAINS LIGHTING TARE WEIGHT TONNES GANGWAYS A.W.S. TRAIN COMMUNICATION BUFFERS ELECTRO-PNEUMATIC S.R.MK 4 UNPOWERED STEEL AUTOMATIC DROPHEAD(BUCKEYE)OUTER END-AUTOMATIC SOLID SHANK (ALLIANCE NO.2)INNER END ELECTRIC(BR) 75 3.5 TUNGSTEN 30 NOT FITTED NOT FITTED NOT FITTED RETRACTABLE SPINDLE-559 X 356 OVAL OUTER END ONLY

TRACTION DATA FOR MULTIPLE UNITS

DEMU-BUILDER BR EASTLEIGH

BASIC TYPE DE 202 OA

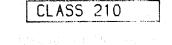
VARIANTS

NÔNE

ALTERNATIVES



P







14170 BOGIE CENTRES

20130 COUPLED

19330 OVER HEADSTOCKS





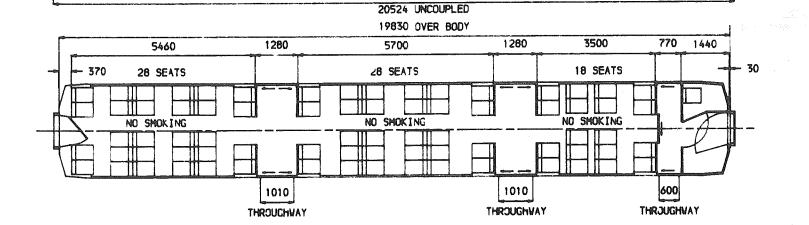


DTS

OVER BODY 3774 OVER CORPUDATIONS 60 1144 2734



DE 203



SEATS TOILETS COMPARTMENTS GUARDS COMPARTMENTS VENTILATION CATFRING EQUIPMENT

Ŵ

CAB WHEN TRAILING PRESSURE

74

ISSUE 3 DATE AUG' 82



BRAKES BOGIE/SUSPENSION BODY CONSTRUCTION COUPLINGS TRAIN HEATING MAX.SPEED M.P.H. MIN.RAD.CURVE CHAINS LIGHTING TARE VEIGHT TONNES GANGVAYS

A.V.S. TRAIN COMMUNICATION BUFFERS

BASIC TYPE

ELECTRO-PNEUMATIC (VESTCOPE) BT130 & BT136 (ONE OF EACH) STEEL AUTOMATIC TIGHTLOCK OUTER END-BAR INNER END ELECTRIC (BR) VITH PRESSURE VENTILATION & HEATING 90 3.5

FLÜORESCENT 29

CENTRALLY SUPPORTED-SWIVELLING-FLEXIBLE DIAPHRAGM-STEEL FACE PLATE OUTER END-FLEXIBLE DIAPHRAGM/PIGID (GRP) INNER END FITTED PUBLIC ADDRESS

NOT FITTED

TRACTION DATA FOR MULTIPLE UNITS

DEMU-BUILDER

BR DERBY-PROTOTYPE

BASIC TYPE DE 203 DA

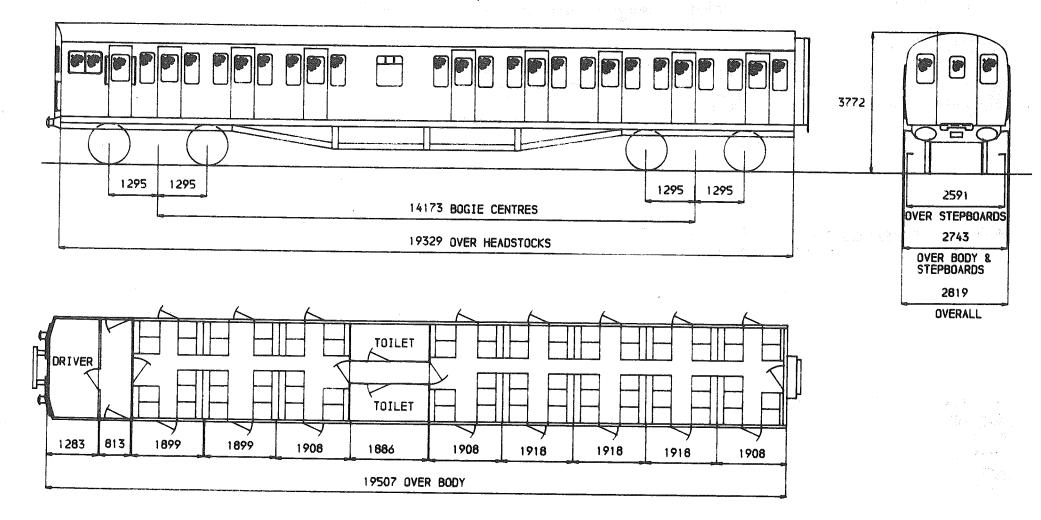
VARIANTS NONE 5

DRIVING TRAILER SECOND

CLASS 205/1

DTS

DE 204



SEATS TOILETS COMPARTMENTS GUARDS COMPARTMENTS VENTILATION CATERING EQUIPMENT

76 2

-

ISSUE DATE 1 SEP' 80

DE 204

BASIC TYPE

BRAKES BOGIE/SUSPENSION BODY CONSTRUCTION COUPLINGS

TRAIN HEATING MAX.SPEED M.P.H. MIN.RAD.CURVE CHAINS LIGHTING TARE VEIGHT TONNES GANGVAYS A.V.S. TRAIN COMMUNICATION BUFFERS ELECTRO-PNEUMATIC S.R.MK 4 UNPOVERED STEEL AUTOMATIC DROPHEAD (BUCKEYE) OUTER END-AUTOMATIC SOLID SHANK (ALLIANCE NO.2) INNER END ELECTRIC (BR) 75 3.5 FLUORESCENT & TUNGSTEN 32.5 PULLMAN WITH RIGID (GRP) INNER PANELS-INNER END ONLY FITTED NOT FITTED NOT FITTED RETRACTABLE SPINDLE (559X356 OVAL) OUTER END ONLY

TRACTION DATA FOR MULTIPLE UNITS

DEMU-BUILDER BR EASTLIEGH - REFURBISHED 1980 (PROTOTYPE)

BASIC TYPE DE 204 0A

VARIANTS

NONE

Original diagrams courtesy of Eddie Knorn. This PDF copy by J.D. Faulkner, 2012

(visit http://www.barrowmoremrg.co.uk)

.

DRIVING TRAILER COMPOSITE CLASS 204 DTC DE 301 205 205/1 **T** 12-42 ф 6 E *ด* ค 8 8-6 OVER STEPBOAR 8'-6 8-6 STEPBOARDS B'-5 2 46 6 BOGIE CRS <u>6</u>ż 8-5 63-5 OVER HEADSTOCKS 9-3 OVER PROJECTIONS 66-94 BUFFERS EXTENDED LAVATORY N S. SALOON NO SMOKING LUGGAGE 5-8 CR DRIVERS COMPT. ST 157 1 COMPT LAVATORY 6'-31 6'-3'ž 6'-32 1 2'82 4 6'-23 6'-23 6'-24 6,57 6-35 6-38 4-22 ιź 3 i lie E. Ę, 64-0" OVER BODY

SEATS TOILETS COMPARTMENTS GUARDS COMPARTMENTS VENTILATION CATERING EQUIPMENT

13 FIRST CLASS 50 SECOND CLASS 2 2 FIRST CLASS PLUS SECOND CLASS SALOON

•

ORIGINAL DIAGRAMS FOR REFERENCE:-BR 679

I SSUE DATE 5 DEC 85

Original diagrams courtesy of Eddie Knorn. This PDF copy by J.D. Faulkner, 2012



BRAKES BOGIE/SUSPENSION BODY CONSTRUCTION COUPLINGS

TRAIN HEATING MAX.SPEED M.P.H. MIN.RAD.CURVE CHAINS LIGHTING TARE WEIGHT TONNES GANGWAYS A.W.S. TRAIN COMMUNICATION BUFFERS BASIC TYPE ELECTRO PNEUMATIC S.R.MK 4 UNPOWERED STEEL AUTOMATIC DROPHEAD(BUCKEYE)OUTER END-AUTOMATIC SOLID SHANK (ALLIANCE NO 2)INNER END ELECTRIC(BR) 75 3.5 TUNGSTEN 32.5 NOT FITTED FITTED NOT FITTED RETRACTABLE SPINDLE(559 X 356 OVAL)OUTER END ONLY

TRACTION DATA FOR MULTIPLE UNITS

DEMU-BUILDER BR EASTLEIGH

BASIC TYPE DE 301 OA

VARIANTS NONE

Original © BRB Residuary Ltd

Original diagrams courtesy of Eddie Knorn. This PDF copy by J.D. Faulkner, 2012

(visit http://www.barrowmoremrg.co.uk)

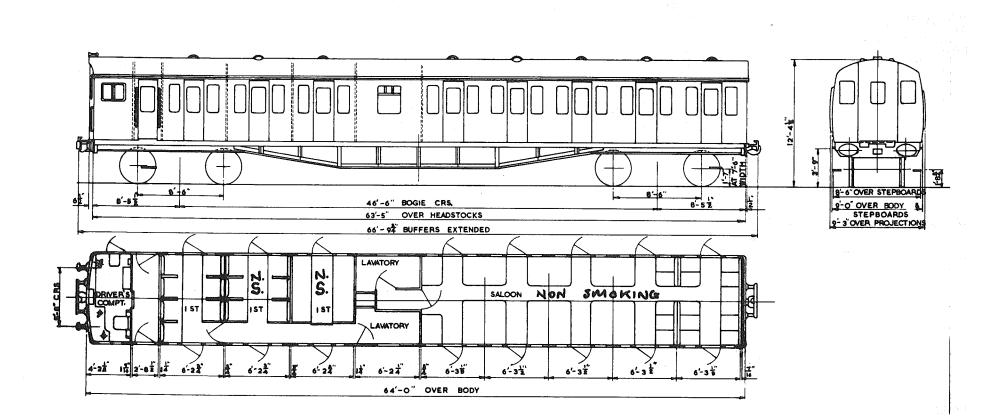
ŝ

DRIVING TRAILER COMPOSITE

CLASS 205

DTC

DE 302



SEATS TOILETS COMPARTMENTS GUARDS COMPARTMENTS VENTILATION CATERING EQUIPMENT

19 FIRST CLASS 50 SECOND CLASS 2 3 FIRST CLASS PLUS SECOND CLASS SALOON ORIGINAL DIAGRAMS FOR REFERENCE:-BR 683

ISSUE DATE 2 NOV'84

Original © BRB Residuary Ltd

Original diagrams courtesy of Eddie Knorn. This PDF copy by J.D. Faulkner, 2012



BASIC TYPE

ALTERNATIVES

BRAKES BOGIE/SUSPENSION BODY CONSTRUCTION COUPLINGS

TRAIN HEATING MAX.SPEED M.P.H. MIN.RAD.CURVE CHAINS LIGHTING TARE WEIGHT TONNES GANGWAYS A.W.S. TRAIN COMMUNICATION BUFFERS ELECTRO-PNEUMATIC S.R.MK 4 UNPOWERED STEEL AUTOMATIC DROPHEAD(BUCKEYE)OUTER END-AUTOMATIC SOLID SHANK (ALLIANCE NO.2)INNER END ELECTRIC(BR) 75 3.5 TUNGSTEN 32.5 NOT FITTED FITTED NOT FITTED RETRACTABLE SPINDLE-559 X 356 OVAL OUTER END ONLY

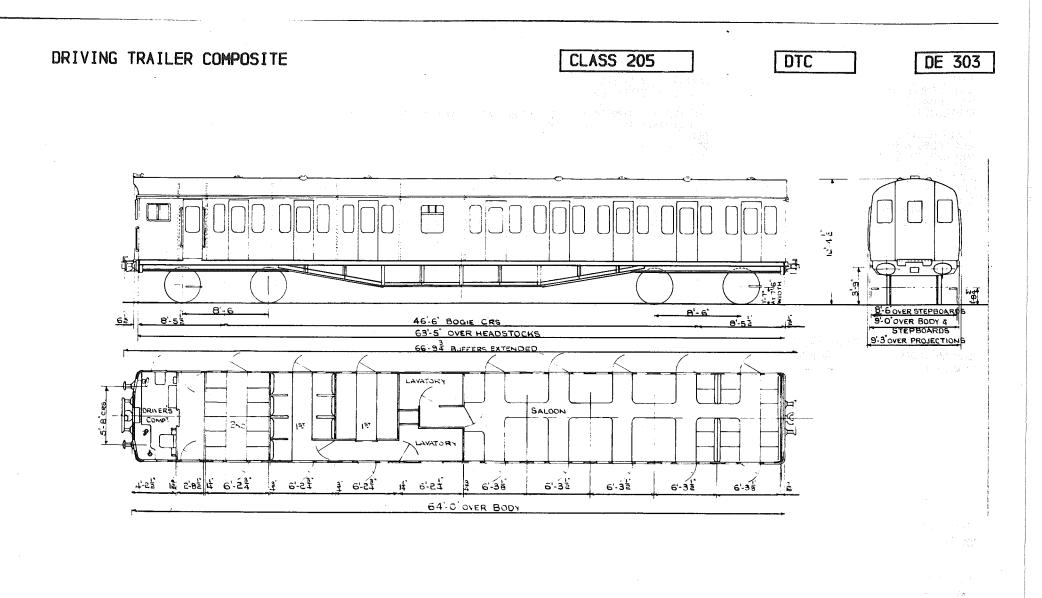
TRACTION DATA FOR MULTIPLE UNITS

DEMU-BUILDER BR EASTLEIGH

BASIC TYPE DE 302 0A

VARIANTS

NONE



SEATS TOILETS COMPARTMENTS GUARDS COMPARTMENTS WENTILATION CATERING EQUIPMENT

2

13 FIRST CLASS 62 SECOND CLASS 2 FIRST CLASS 1 SECOND CLASS PLUS SECOND CLASS SALDON

ORIGINAL DIAGRAMS FOR REPERENCE, - OR 600

ISSUE DATE SEP' 60 1

Original diagrams courtesy of Eddie Knorn. This PDF copy by J.D. Faulkner, 2012

BASIC TYPE

BRAKES BOGIE/SUSPENSION BODY CONSTRUCTION COUPLINGS

TRAIN HEATING MAX.SPEED M.P.H. MIN.RAD.CURVE CHAINS LIGHTING TARE WEIGHT TONNES GANGVAYS A.V.S. TRAIN COMMUNICATION BUFFERS ELECTRO-PNEUMATIC S.R.MK 4 UNPOWERED STEEL AUTOMATIC DROPHEAD (BUCKEYE) OUTER END-AUTOMATIC SOLID SHANK (ALLIANCE NO.2) INNER END ELECTRIC (BR) 75 3.5 ELECTRIC 34.5 NOT FIITED FITTED NOT FIITED RETRACTABLE SPINDLE-559 X 356 OVAL OUTER END ONLY

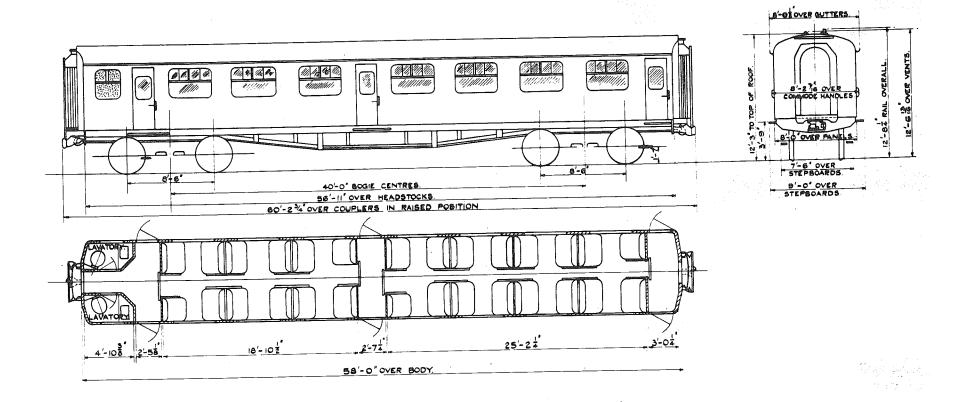
TRACTION DATA FOR MULTIPLE UNITS

DEMU-BUILDER BR EASTLEIGH

BASIC TYPE DE 303 OA

VARIANTS NONE j

TRAILER SECOND



CLASS 201

SEATS TOILETS COMPARTMENTS GUARDS COMPARTMENTS VENTILATION CATERING EQUIPMENT 52 2

-

Original © BRB Residuary Ltd

Original diagrams courtesy of Eddie Knorn. This PDF copy by J.D. Faulkner, 2012

(visit http://www.barrowmoremrg.co.uk)

DATE DEC' 81

BR 670

ISSUE 2

ORIGINAL DIAGRAMS FOR REFERENCE .-

DH 201

TS



BRAKES BOGIE/SUSPENSION BODY CONSTRUCTION COUPLINGS TRAIN HEATING MAX.SPEED M.P.H. MIN.RAD.CURVE CHAINS LIGHTING TARE WEIGHT TONNES GANGVAYS TRAIN COMMUNICATION BUFFERS BASIC TYPE

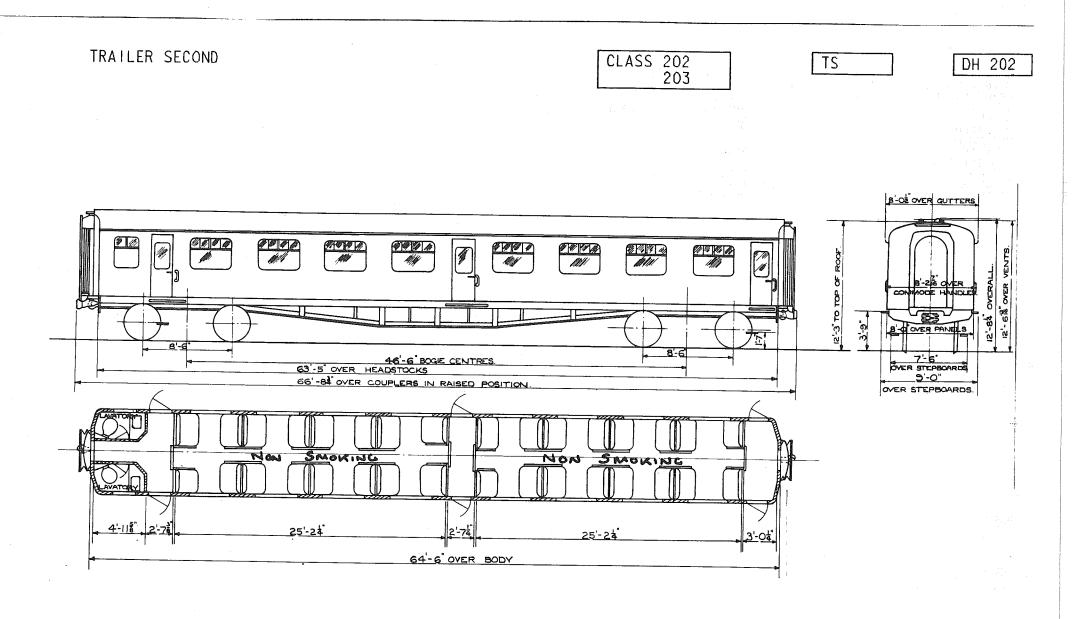
EXPRESS ELECTRIC NOT FITTED NOT FITTED

ELECTRO-PNEUMATIC S.R.MK 4 UNPOVERED STEEL AUTOMATIC SOLID SHANK (ALLIANCE NO.2) ELECTRIC (BR) 75 3.5 ELECTRIC 29.5

TRACTION DATA FOR MULTIPLE UNITS DEMU-BUILDER BR EASTLEIGH

BASIC TYPE DH 201 OA

VARIANTS NONE



SEATS TOILETS COMPARTMENTS GUARDS COMPARTMENTS VENTILATION CATERING EQUIPMENT

60 2

ORIGINAL DIAGRAMS FOR REFERENCE:-BR 671

ISSUE DATE 2 NOV'84

Original © BRB Residuary Ltd

Original diagrams courtesy of Eddie Knorn. This PDF copy by J.D. Faulkner, 2012



BRAKES BOGIE/SUSPENSION BODY CONSTRUCTION COUPLINGS TRAIN HEATING MAX.SPEED M.P.H. MIN.RAD.CURVE CHAINS LIGHTING TARE WEIGHT TONNES GANGWAYS TRAIN COMMUNICATION BUFFERS BASIC TYPE

ELECTRO-PNEUMATIC S.R.MK 4 UNPOWERED STEEL AUTOMATIC SOLID SHANK(ALLIANCE NO.2) ELECTRIC(BR) 75 3.5 TUNGSTEN 30.5 EXPRESS ELECTRIC NOT FITTED NOT FITTED

TRACTION DATA FOR MULTIPLE UNITS DEMU-BUILDER BR EASTLEIGH

BASIC TYPE DH 202 OA

VARIANTS NONE

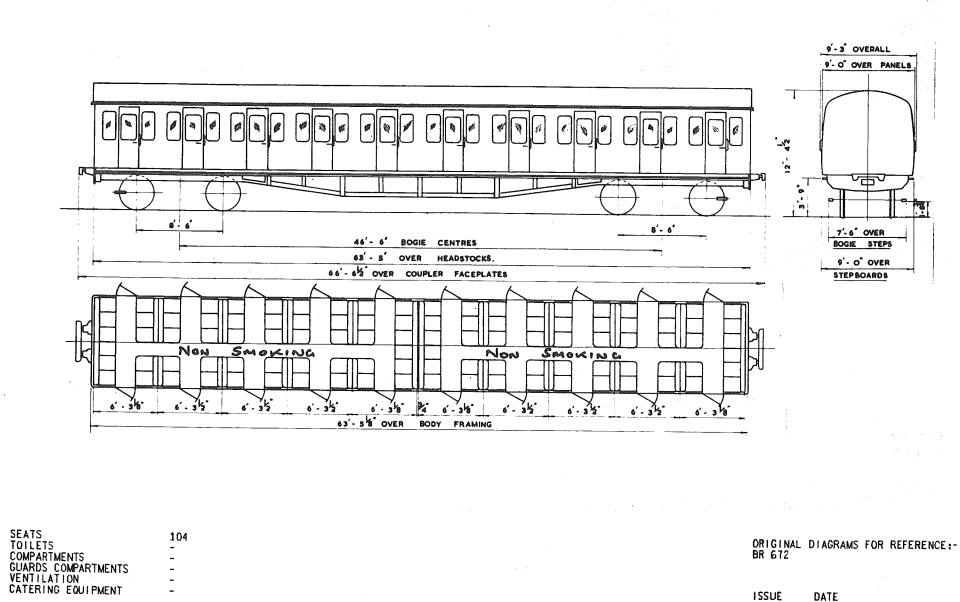
(visit http://www.barrowmoremrg.co.uk)

TRAILER SECOND

CLASS 205 205/1

DH 203

TS



ISSUE DATE NOV184 4

Original diagrams courtesy of Eddie Knorn. This PDF copy by J.D. Faulkner, 2012



BRAKES BOGIE/SUSPENSION BODY CONSTRUCTION COUPLINGS TRAIN HEATING MAX.SPEED M.P.H. MIN.RAD.CURVE CHAINS LIGHTING TARE WEIGHT TONNES GANGWAYS TRAIN COMMUNICATION BUFFERS

ELECTRO-PNEUMATIC S.R.MK 4 UNPOWERED STEEL AUTOMATIC SOLID SHANK(ALLIANCE NO.2) ELECTRIC(BR) 75 3.5 TUNGSTEN 30.5 NOT FITTED NOT FITTED

BASIC TYPE

NOT FITTED

ALTERNATIVES

FLUORESCENT

TRACTION DATA FOR MULTIPLE UNITS DEMU-BUILDER BR EASTLEIGH

BASIC TYPE

DH 203 OA

VARIANTS

1B CLASS 205/1-PROTOTYPE REFURBISHED VEHICLE-FLUORESCENT & TUNGSTEN LIGHTING.

Original © BRB Residuary Ltd

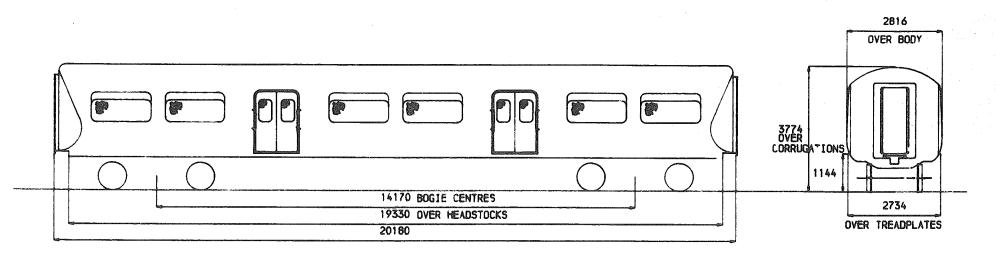
Original diagrams courtesy of Eddie Knorn. This PDF copy by J.D. Faulkner, 2012

TRAILER SECOND

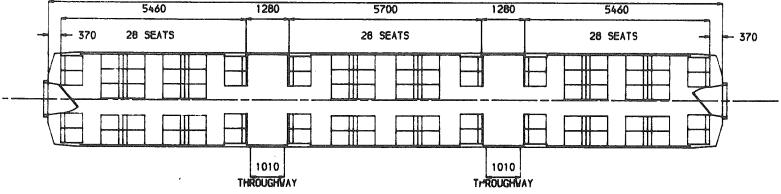
CLASS 210

TS

DH 205



19920 OVER BODY



SEATS TOILETS COMPARTMENTS GUARDS COMPARTMENTS VENTILATION CATFRING EQUIPMENT

84 ~ --

PRESSURE

ISSUE DATE 3 AUG' 82



BRAKES BOGIE/SUSPENSION BODY CONSTRUCTION COUPLINGS TRAIN HEATING MAX.SPEED M.P.H. MIN.RAD.CURVE CHAINS LIGHTING TARE VEIGHT TONNES GANGVAYS TRAIN COMMUNICATION BUFFERS BASIC TYPE ELECTRO-PNEUMATIC (VESTCODE) BT13 STEEL BAR ELECTRIC (BP) VITH PRESSURE VENTILATION & HEATING 90 3.5 FLUORESCENT 26.5 FLEXIBLE DIAPHRAGM/RIGID (GRP) PUBLIC ADDRESS NOT FITTED

TRACTION DATA FOR MULTIPLE UNITS

DEMU-BUILDER BR DERBY-PROTOTYPE

BASIC TYPE DH 205 0A

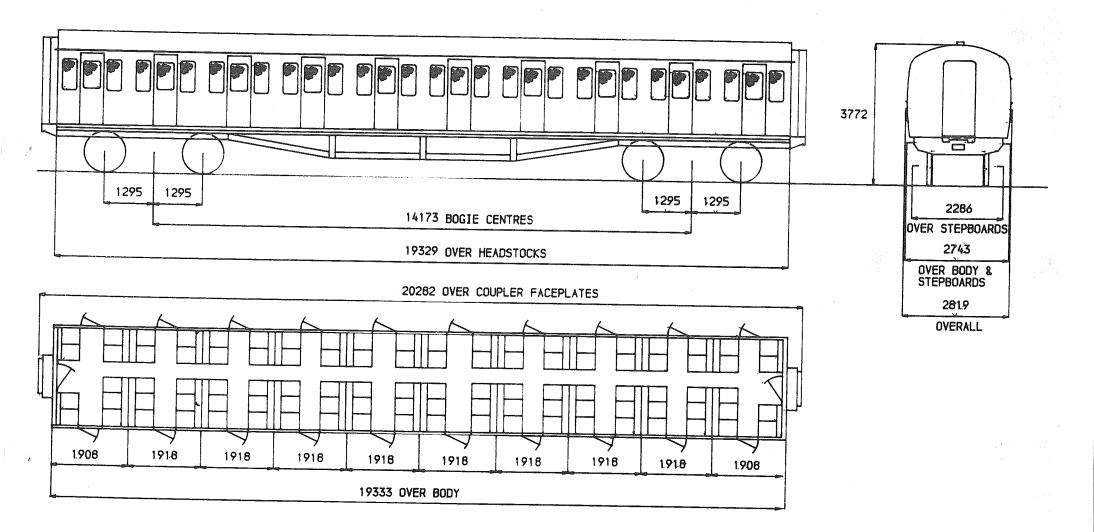
VARIANTS NONE

TRAILER SECOND

CLASS 205/1

TS

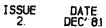
DH 206



SEATS TOILETS COMPARTMENTS GUARDS' COMPARTMENTS VENTILATION CATERING' EQUIPMENT

98

-





BASIC TYPE

BRAKES BOGIE/SUSPENSION BODY CONSTRUCTION COUPLINGS TRAIN HEATING MAX.SPEED N.P.H. MIN.RAD_CURVE CHAINS LIGHTING TARE VEIGHT TONNES GANGVAYS TRAIN COMMUNICATION BUFFERS ELECTRO-PNEUMATIC S.R.MK 4 UNPOVERED STEEL AUTOMATIC SOLID SHANK (ALLIANCE NO 2) ELECTRIC (BR) 75 3.5 FLUORESCENT 30.5 PULLMAN VITH RIGID (GRP) INNER PANELS NOT FITTED NOT FITTED

TRACTION DATA FOR MULTIPLE UNITS

DEMU-BUILDER BR EASTLIEGH - REFURBISHED 1980 (PROTOTYPE)

BASIC TYPE DH-206 0A

VARIANTS NONE

(visit http://www.barrowmoremrg.co.uk)

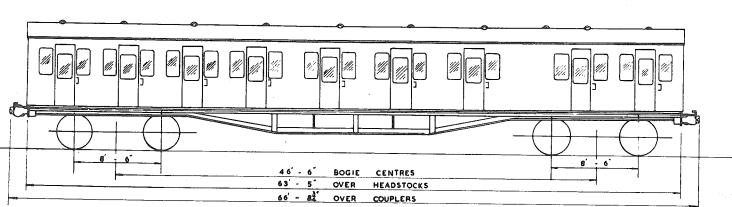
TRAILER COMPOSITE

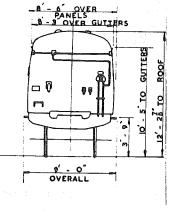
i M

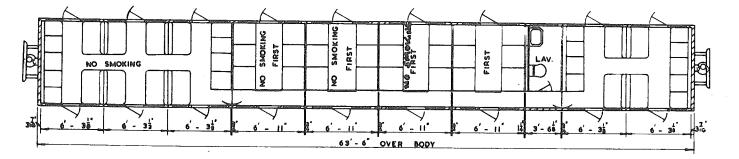
CLASS 207

TC

DH 301







SEATS TOILETS COMPARTMENTS GUARDS COMPARTMENTS VENTILATION CATERING EQUIPMENT

24 FIRST CLASS 42 SECOND CLASS 1 4 FIRST CLASS PLUS 2 SECOND CLASS SALOONS

ORIGINAL DIAGRAMS FOR REFERENCE:-BR 667

ISSUE DATE 2 NOV'84

Original © BRB Residuary Ltd

Original diagrams courtesy of Eddie Knorn. This PDF copy by J.D. Faulkner, 2012



BRAKES BOGIE/SUSPENSION BODY CONSTRUCTION COUPLINGS TRAIN HEATING MAX.SPEED N.P.H. MIN.RAD.CURVE CHAINS LIGHTING TARE WEIGHT TONNES GANGWAYS TRAIN COMMUNICATION BUFFERS BASIC TYPE

31.5

NOT FITTED NOT FITTED NOT FITTED

ELECTRO-PNEUMATIC S.R.MK 3A UNPOWERED STEEL AUTOMATIC SOLID SHANK(ALLIANCE NO.2) ELECTRIC(BR) 75 3.5 TUNGSTEN

TRACTION DATA FOR MULTIPLE UNITS DEMU-BUILDER BR EASTLEIGH

BASIC TYPE DH 301 OA

VARIANTS NONE

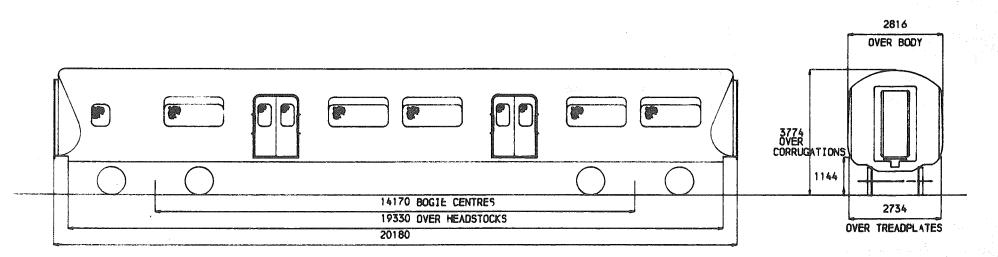
(visit http://www.barrowmoremrg.co.uk)

TRAILER COMPOSITE

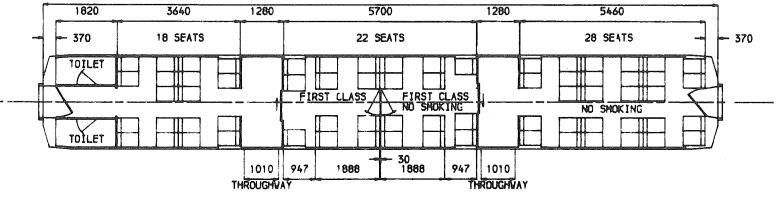
CLASS 210

TC

DH 302



19920 OVER BODY



SEATS TOILETS COMPARTMENTS GUARDS COMPARTMENTS VENTILATION CATFRING EQUIPMENT

22 FIRST CLASS 46 SECOND CLASS

PRESSURE

2

ISSUE DATE 2 AUG'82

DH 302

BRAKES BOGIE/SUSPENSION BODY CONSTRUCTION COUPLINGS TRAIN HEATING MAX.SPEED M.P.H. MIN.RAD.CURVE CHAINS LIGHTING TARE VEIGHT TONNES GANGVAYS TRAIN COMMUNICATION BUFFERS BASIC TYPE ELECTRO-PNEUMATIC (VESTCODE)

BT13 STEEL BAR ELECTRIC (BR) WITH PRESSURE VENTILATION & HEATING 90 3.5 FLUORESCENT & TUNGSTEN 26.5 FLEXIBLE DIAPHRAGM/RIGID (GRP) PUBLIC ADDRESS NOT FITTED

TRACTION DATA FOR MULTIPLE UNITS

DEMU-BUILDER BR DERBY-PROTOTYPE

BASIC TYPE DH 302 OA

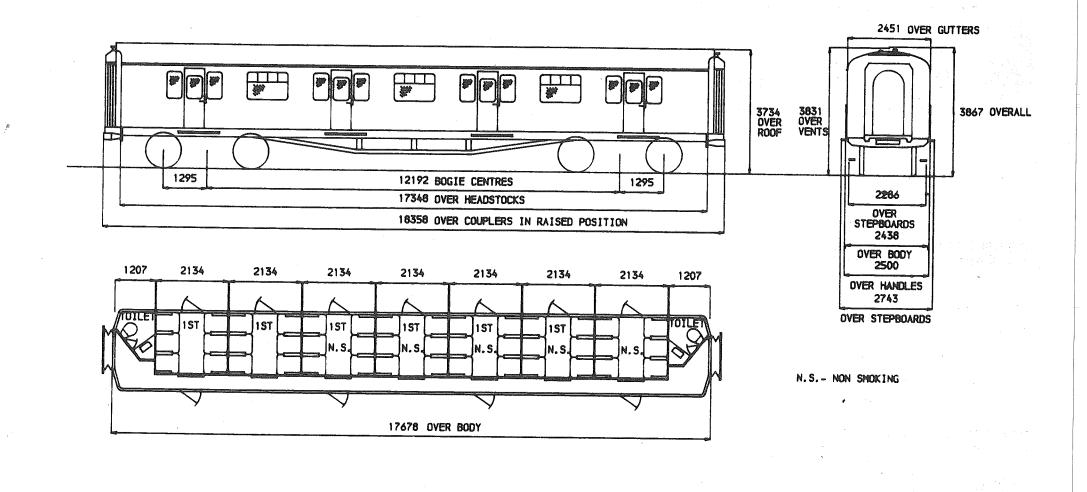
VARIANTS NONE

TRAILER COMPOSITE

CLASS 201

DH 303

TC



SEATS TOILETS COMPARTMENTS GUARDS COMPARTMENTS VENTILATION CATERING EQUIPMENT

2

36 FIRST CLASS 6 SECOND CLASS 6 FIRST CLASS 1 SECOND CLASS

ORIGINAL DIAGRAMS FOR REFERENCE .-BR 660

ISSUE DATE JUN' 81 1

Original © BRB Residuary Ltd

Original diagrams courtesy of Eddie Knorn. This PDF copy by J.D. Faulkner, 2012



BRAKES BOGIE/SUSPENSION BODY CONSTRUCTION COUPLINGS TRAIN HEATING MAX.SPEED M.P.H. MIN.RAD.CURVE CHAINS LIGHTING TARE WEIGHT TONNES GANGVAYS A.V.S. TRAIN COMMUNICATION BUFFERS

S.R.MK 4 UNPOVERED STEEL AUTOMATIC SOLID SHANK (ALLIANCE NO 2) ELECTRIC (BR) 75 3.5 TUNGSTEN 30.5 EXPRESS ELECTRIC NOT FITTED NOT FITTED NOT FITTED

BASIC TYPE

ELECTRO PNEUMATIC

TRACTION DATA FOR NULTIPLE UNITS DEMU-BUILDER BR EASTLEIGH

BASIC TYPE DH 303 OA

VARIANTS NONE

Original © BRB Residuary Ltd

Original diagrams courtesy of Eddie Knorn. This PDF copy by J.D. Faulkner, 2012

(visit http://www.barrowmoremrg.co.uk)

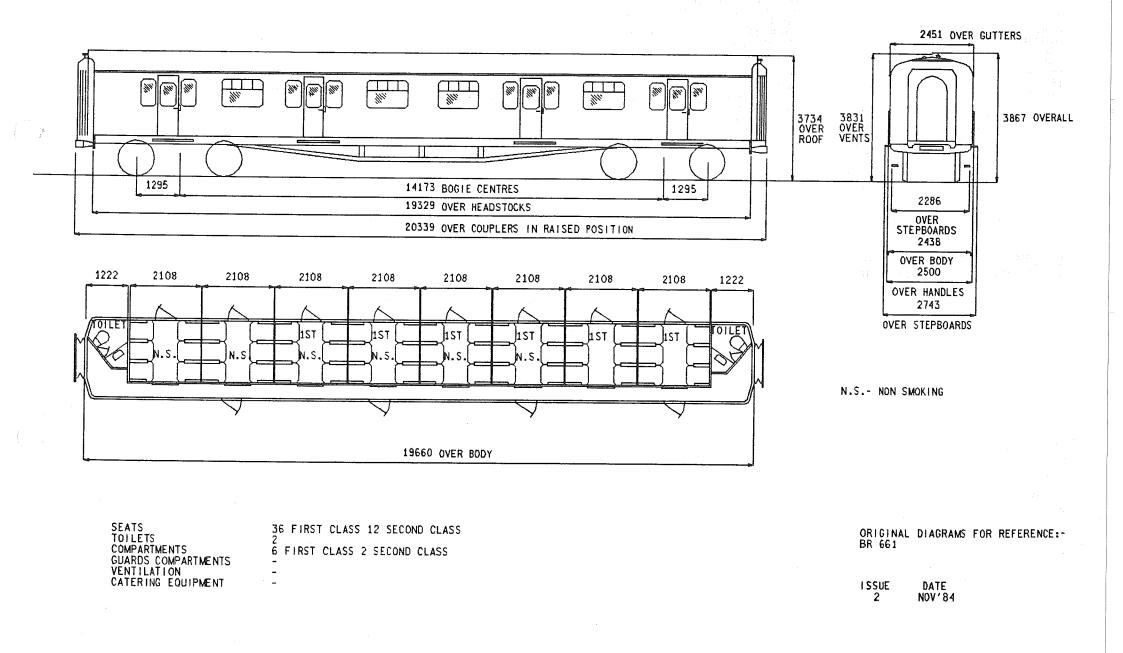
đ,

TRAILER COMPOSITE

CLASS 201 202 203

TC

DH 304





BRAKES BOGIE/SUSPENSION BODY CONSTRUCTION COUPLINGS TRAIN HEATING MAX.SPEED M.P.H. MIN.RAD.CURVE CHAINS LIGHTING TARE WEIGHT TONNES GANGWAYS A.W.S. TRAIN COMMUNICATION BUFFERS BASIC TYPE

EXPRESS ELECTRIC

NOT FITTED NOT FITTED

ELECTRO PNEUMATIC S.R.MK 4 UNPOWERED STEEL AUTOMATIC SOLID SHANK(ALLIANCE NO 2) ELECTRIC(BR) 75 3.5 TUNGSTEN 31.5

TRACTION DATA FOR MULTIPLE UNITS

DEMU-BUILDER BR EASTLEIGH

BASIC TYPE DH 304 OA

VARIANTS NONE

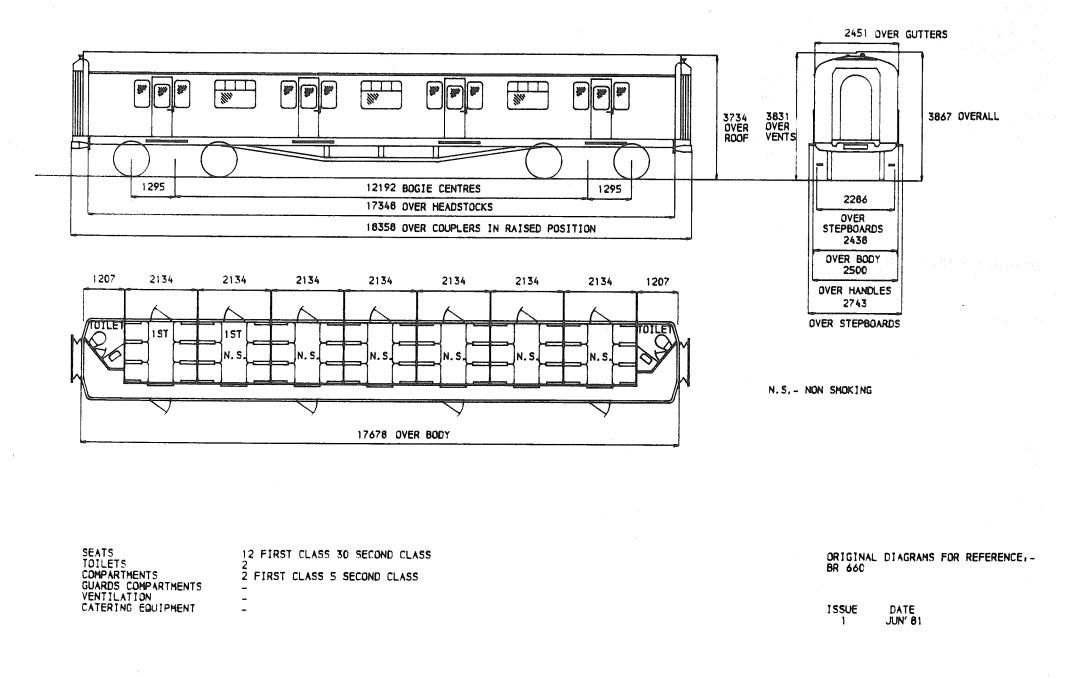
Original © BRB Residuary Ltd

(visit http://www.barrowmoremrg.co.uk)

CLASS 206

TC

DH 305



Original © BRB Residuary Ltd

Original diagrams courtesy of Eddie Knorn. This PDF copy by J.D. Faulkner, 2012



BRAKES BOGIE/SUSPENSION BODY CONSTRUCTION COUPLINGS TRAIN HEATING MAX. SPEED N.P.H. MIN. RAD. CURVE CHAINS LIGHTING TARE VEIGHT TONNES GANGVAYS A.V.S. TRAIN COMMUNICATION BUFFERS

BASIC TYPE

ELECTRO PNEUMATIC S.R.NK 4 UNPOVERED STEEL AUTOMATIC SOLID SHANK (ALLIANCE NO 2) ELECTRIC (BR) 75 3,5 TUNGSTEN 30.5 EXPRESS ELECTRIC NOT FITTED NOT FITTED NOT FITTED

TRACTION DATA FOR MULTIPLE UNITS BR EASTLEIGH

DENU-BUILDER

BASIC TYPE DH 305 0A

VARIANTS NONE

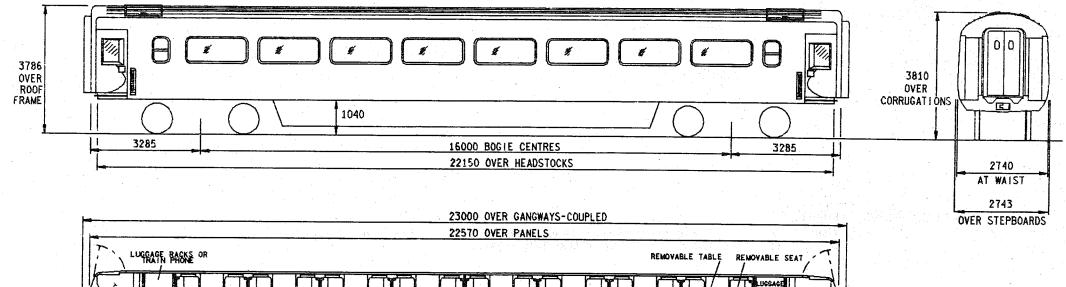
(visit http://www.barrowmoremrg.co.uk)

TRAILER FIRST-HST

CLASS ---

TF

GH 102



SOME VEHICLES ALL NON SMOKING SEE VARIANTS

SEATS 48 TOILETS 2 COMPARTMENTS -GUARDS COMPARTMENTS -VENTILATION FULL AIR CONDITIONING CATERING EQUIPMENT -ISSUE DATE 7 NAR 87

Original © BRB Residuary Ltd

Original diagrams courtesy of Eddie Knorn. This PDF copy by J.D. Faulkner, 2012

GH 102

		BASIC TYPE	ALTERNATIVES
BRAKES BOGIE/SUSPENSION	n an an Araban an Ar Araban an Araban an Ar	AIR BT10	
BODY CONSTRUCTION		STEEL	BT10b-CLASS 253
COUPLINGS TRAIN HEATING		AUTOMATIC SOLID SHANK(ALLIANCE NO 2 LONG SHANK) ELECTRIC(BR)FULL AIR CONDITIONDING	
MAX.SPEED M.P.H.		125	
MIN.RAD.CURVE CHAINS		4.5 FLUORESCENT & TUNGSTEN	4.4.1
TARE WEIGHT TONNES		33	33.5
GANGWAYS TRAIN COMMUNICATION		CENTRALLY SUPPORTED-SWIVELLING-FLEXIBLE DIAPHRAGM-STEEL FACE PLATE PUBLIC ADDRESS	PA + TRAIN PHONE
BUFFERS SEATS		NOT FITTED	
SLAID		INTER-CITY 70	IC 80

TRACTION DATA FOR MULTIPLE UNITS HST- INTRODUCED C

ST- INTRODUCED CLASS 253 WESTERN REGION 1976, WEST OF ENGLAND 1979, NORTHEAST/SOUTHWEST INTRODUCED 1981, CLASS 254 EASTERN REGION 1978, DECLASSIFIED 1987.

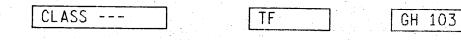
BASIC TYPE

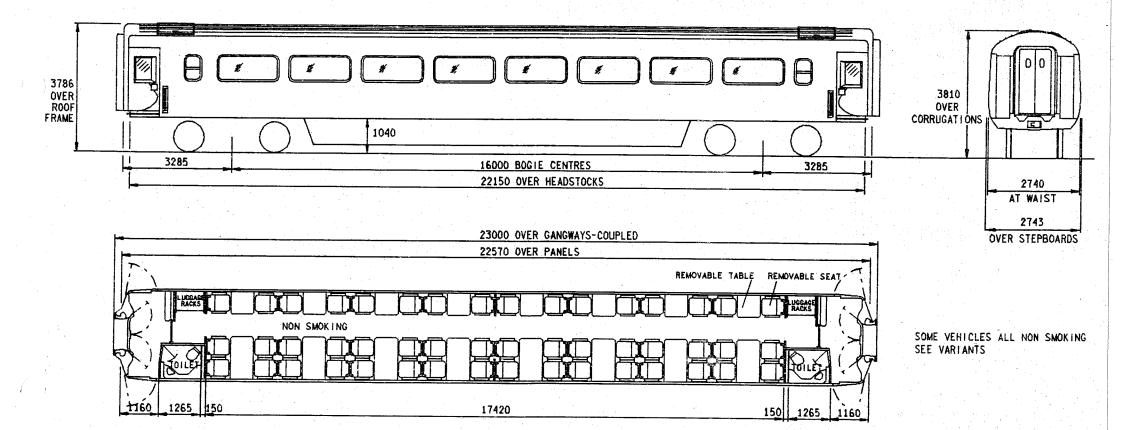
GH 102 OA

VARIANTS

OB BT10D-CLASS 253 BOGIES, TARE 33.5. OD BT10D-CLASS 253 BOGIES, TARE 33.5. IC BO SEATS. OE ALL NON SMOKING. OF ALL NON SMOKING, BT10D-CLASS 253 BOGIES, TARE 33.5. IC CONVERTED PROTOTYPE, 4.1 MIN.RAD.CURVE 1G ALL NON SMOKING, CONVERTED PROTOTYPE, 4.1 MIN.RAD.CURVE 2A TRAIN PHONE. 2B BT10D-CLASS 253 BOGIES, TARE 33.5, TRAIN PHONE. 2D BT10D-CLASS 253 BOGIES, TARE 33.5, TRAIN PHONE, IC BO SEATS. 2E TRAIN PHONE, ALL NON SMOKING.

TRAILER FIRST-HST





SEATS TOILETS COMPARTMENTS GUARDS COMPARTMENTS VENTILATION CATERING EQUIPMENT

FULL AIR CONDITIONING

48 2

> ISSUE DATE 2 MAN 81 (visit http://www.barrowmoremrg.co.uk)

Original © BRB Residuary Ltd

Original diagrams courtesy of Eddie Knorn. This PDF copy by J.D. Faulkner, 2012



GANGWAYS TRAIN COMMUNICATION BUFFERS

	BASIC TYPE			ALTERNATIVES
BRAKES BOGIE/SUSPENSION	AIR BT10			
BODY CONSTRUCTION	STEEL AUTOMATIC SOLID SHANK(ALLIANCE No 2 LONG SH	ANK)	
TRAIN HEATING MAX.SPEED M.P.H.	ELECTRIC(BR)FULL AIR C			
MIN.RAD.CURVE CHAINS	4.1 FLUORESCENT & TUNGSTEN			
TARE WEIGHT TONNES GANGWAYS	34 CENTRALLY SUPPORTED-SW	IVELLING-FLEXIBLE DIA	PHRAGM-STEEL FACE PL	ιTE
TRAIN COMMUNICATION BUFFERS	PUBLIC ADDRESS NOT FITTED			

TRACTION	DATA	FOR MULT	IPLE	UNITS	_
HST-					C

CLASS 254 EASTERN REGION 1978, RECLASSIFIED - MOD XIM103/001 1983, DECLASSIFIED 1987.

BASIC TYPE

GH 103 0A

VARIANTS

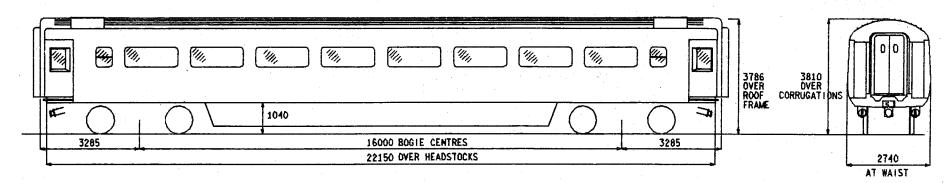
OB ALL NON SMOKING.

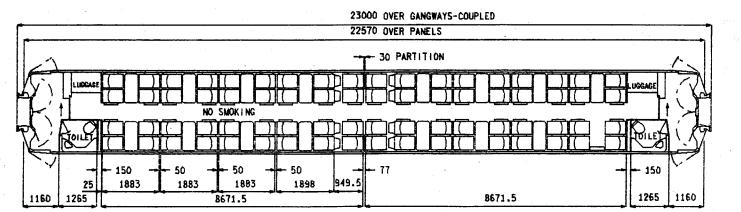
TRAILER SECOND-HST

CLASS ---



GH 202





SOME VEHICLES ALL NON SMOKING SEE VARIANTS

SEATS TOILETS COMPARTMENTS GUARDS COMPARTMENTS VENTILATION CATERING EQUIPMENT

Original © BRB Residuary Ltd

72 2

FULL AIR CONDITIONING

Original diagrams courtesy of Eddie Knorn. This PDF copy by J.D. Faulkner, 2012

I SSUE DATE 3 MAR 87 (visit http://www.barrowmoremrg.co.uk)

BR 675

ORIGINAL DIAGRAMS FOR REFERENCE :-

GH 202

BRAKES BOGIE/SUSPENSION BODY CONSTRUCTION COUPL INGS TRAIN HEATING MAX.SPEED M.P.H. MIN.RAD.CURVE CHAINS LIGHTING TARE WEIGHT TONNES GANGWAYS

TRAIN COMMUNICATION BUFFERS

BASIC TYPE AIR BT10

PUBLIC ADDRESS

NOT FITTED

FLUORESCENT & TUNGSTEN

STEEL

125

35

ALTERNATIVES

BT10b

AUTOMATIC SOLID SHANK(ALLIANCE NO .2-LONG SHANK) ELECTRIC(BR)FULL AIR CONDITIONING

34,33.5 CENTRALLY SUPPORTED-SWIVELLING-FLEXIBLE DIAPHRAGM-STEEL FACE PLATE

TRACTION DATA FOR MULTIPLE UNITS

HST-

INTRODUCED-CLASS 253 W.R.1976, W.OF ENGLAND 1979, NORTHEAST/SOUTHWEST 1981-CLASS 254 E.R.1978. DECLASSIFIED 1987.

CENTRALLY SUPPORTED-SWIVELLING-FO AM DIAPHRAGM-STEEL FACE PLATE

BASIC TYPE

GH 202 OA

VARIANTS

- OB TARE 34, GANGWAY HAS FLEXIBLE DIAPHRAGM. OC TARE 33.5, GANGWAY HAS FLEXIBLE DIAPHRAGM, BT100 BOGIES.

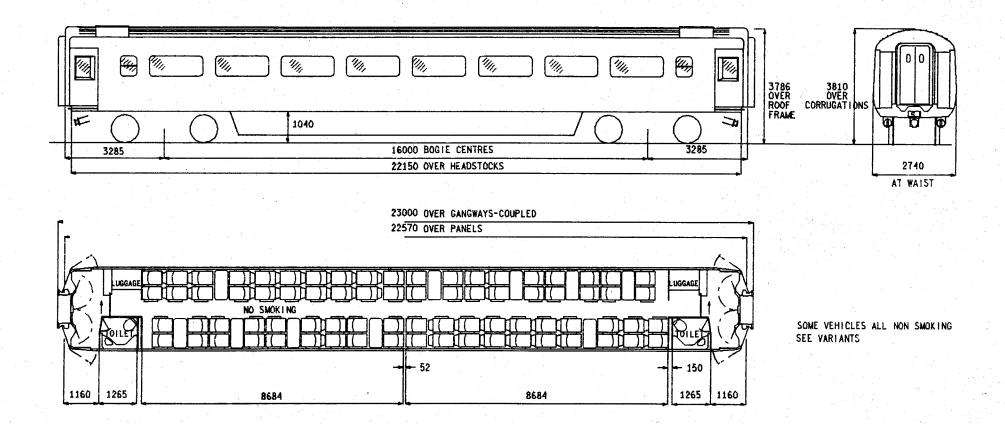
- OD ALL NON SMOKING. OF TARE 34, GANGWAY HAS FLEXIBLE DIAPHRAGN, ALL NON SMOKING. OF TARE 33.5, GANGWAY HAS FLEXIBLE DIAPHRAGM, BT10D BOGIES, ALL NON SMOKING.

TRAILER SECOND-HST

CLASS ---

TS





SEATS TOILETS COMPARTMENTS GUARDS COMPARTMENTS VENTILATION CATERING EQUIPMENT

FULL AIR CONDITIONING

76 2

> ISSUE DATE 5 MAR 87



BRAKES BOGIE/SUSPENSION BODY CONSTRUCTION COUPLINGS

TRAIN HEATING MAX.SPEED M.P.H. MIN.RAD.CURVE CHAINS LIGHTING

TARE WEIGHT TONNES

TRAIN COMMUNICATION BUFFERS

GANGWAYS

SEATS

BASIC TYPE	ALTERNATIVES
AIR BT10 D STEEL	BT10 d
AUTOMATIC SOLID SHANK(ALLIANCE NO.2-LONG SHANK) ELECTRIC(BR)FULL AIR CONDITIONING 125	
4.5 FLUORESCENT & TUNGSTEN 33.5	
CENTRALLY SUPPORTED-SWIVELLING-FLEXIBLE DIAPHGRAM-STEEL FACE PLATE PUBLIC ADDRESS NOT FITTED	
INTER CITY 70	A.P.T.

TRACTION DATA FOR MULTIPLE UNITS

HST-INTRODUCED-CLASS 253 W.R.1976, W.OF ENGLAND 1979, NORTHEAST/SOUTHWEST 1981. MODIFIED FOR EXECUTIVE HST 1983, DECLASSIFIED 1987.

BASIC TYPE

GH 203 0A

VARIANTS

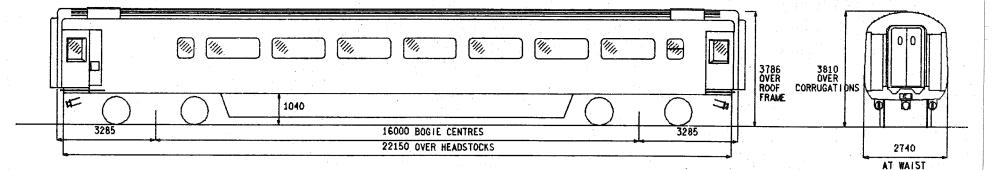
OB A.P.T.SEATS OC BTIO d BOGIES OD ALL NON SMOKING. OE A.P.T.SEATS,ALL NON SMOKING. OF BTIO d BOGIES,ALL NON SMOKING.

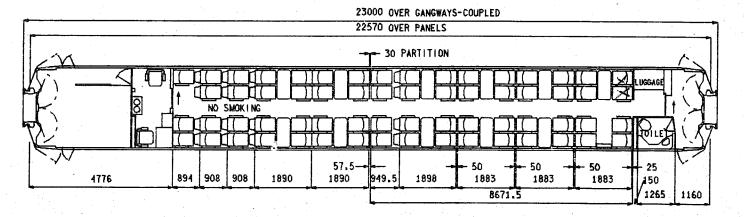
CLASS ---

TGS

GJ 201

TRAILER GUARDS SECOND-HST





SEATS	63		
TOILETS	1		. \
COMPARTMENTS	-	and the second	
GUARDS COMPARTMENTS	1		
VENTILATION	FULL AIR C	CONDITIONING	
CATERING EQUIPMENT			

Original diagrams courtesy of Eddie Knorn. This PDF copy by J.D. Faulkner, 2012

(visit http://www.barrowmoremrg.co.uk)

DATE MAR 87

I SSUE

ORIGINAL DIAGRAMS FOR REFERENCE:-BR 676



BRAKES BOGIE/SUSPENSION BODY CONSTRUCTION

COUPLINGS TRAIN HEATING MAX.SPEED M.P.H. MIN.RAD.CURVE CHAINS

LIGHTING TARE WEIGHT TONNES GANGWAYS

TRAIN COMMUNICATION BUFFERS

BASIC TYPE AIR BTIOD STEEL AUTOMATIC SOLUD SHAN

AUTOMATIC SOLID SHANK(ALLIANCE NO.2-LONG SHANK) ELECTRIC(BR)FULL AIR CONDITIONING 125 4.5

FLUORESCENT & TUNGSTEN

33.5 CENTRALLY SUPPORTED-SWIVELLING-FLEXIBLE DIAPHRAGM-STEEL FACE PLATE PUBLIC ADDRESS WITH TRANSMITTER NOT FITTED ALTERNATIVES

(visit http://www.barrowmoremrg.co.uk)

TRACTION DATA FOR MULTIPLE UNITS HST- INTRODUCED 1983, DECLASSIFIED 1987.

BASIC TYPE

GJ 201 OA

VARIANTS NONE

Original © BRB Residuary Ltd

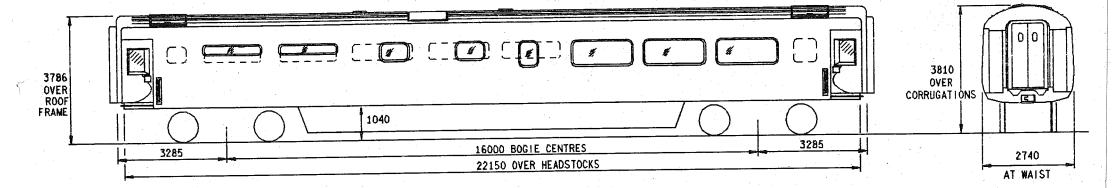
Original diagrams courtesy of Eddie Knorn. This PDF copy by J.D. Faulkner, 2012

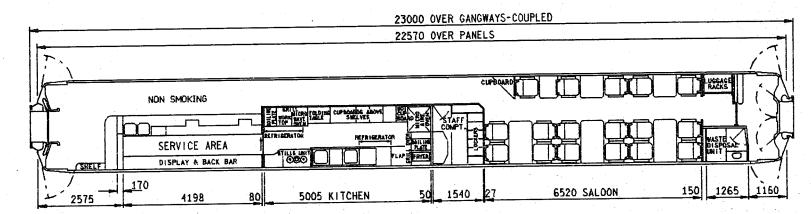
TRAILER RESTAURANT FIRST WITH BUFFET-HST

CLASS ---

TRFB

GK 101





SEATS TOILETS COMPARTMENTS GUARDS COMPARTMENTS VENTILATION CATERING EQUIPMENT

FULL AIR CONDITIONING ELECTRIC-MICROWAVE/MICROAIRE

17

ORIGINAL DIAGRAMS FOR REFERENCE :-BR 697

ISSUE DATE 2 MAR 87

Original © BRB Residuary Ltd

Original diagrams courtesy of Eddie Knorn. This PDF copy by J.D. Faulkner, 2012

(visit http://www.barrowmoremrg.co.uk)

GK 101

BRAKES
BOGIE/SUSPENSION
BODY CONSTRUCTION
COUPLINGS
TRAIN HEATING
MAX.SPEED M.P.H.
MIN.RAD.CURVE CHAINS
LIGHTING
TARE WEIGHT TONNES
GANGWAYS
TRAIN COMMUNICATION
BUFFERS
SEATS

BASIC TYPE AIR BT10 & BT10Q(ONE OF EACH) STEEL AUTOMATIC SOLID SHANK(ALLIANCE NO 2 LONG SHANK) ELECTRIC(BR) FULL AIR CONDITIONING 125 4.5 FLUORESCENT & TUNGSTEN 38 CENTRALLY SUPPORTED-SWIVELING-FLE XIBLE DIAPHRAGM-STEEL FACE PLATE PUBLIC ADDRESS & TRANSMITTER NOT FITTED INTER-CITY 80

ALTERNATIVES

39

BT10b & BT10c(ONE OF EACH)

TRACTION	DATA	FOR	MULT	IPLE	UNITS
the second s		_			

HST

INTRODUCED-EASTERN REGION 1978, RECLASSIFIED 1985, DECLASSIFIED 1987.

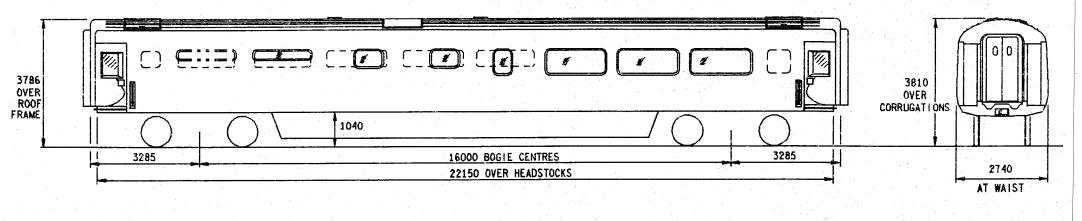
BASIC TYPE

GK 101 OA

VARIANTS

OB BT10b & BT10c BOGIES(ONE OF EACH), TARE 39.

TRAILER RESTAURANT FIRST MODULAR-HST



CLASS ---

L	<u>.</u>			23000	OVER GANGWAYS-C	OUPLED	· · · · · · · · · · · · · · · · · · ·	
Γ	- 			22570	OVER PANELS	<u></u>		
	T.							17
	X .	pogeneration	-MICROBAVE OVEN	CONVECTION OVEN	CUPBONRO	┶└┶└─└╴		
	T	BAR COUNTER	WORKTOP		STAFF	N SMOKING		
	THAINPHONE	SERVICE AREA	KITCHEN					Rit
	Ne IL	DISPLAY AND BACK BAR						
		_ <u>17</u> 0 L _{com}	r'unit					
	2575			5	0 1540 27	6520 SALOON	150 1	265 1160

SEATS TOILETS COMPARTMENTS GUARDS COMPARTMENTS VENTILATION CATERING EQUIPMENT

17

ISSUE DATE 1 MAR 87

TRFM

GK 102

Original © BRB Residuary Ltd

Original diagrams courtesy of Eddie Knorn. This PDF copy by J.D. Faulkner, 2012

GK 102

BRAKES BOGIE/SUSPENSION BODY CONSTRUCTION COUPLINGS TRAIN HEATING MAX.SPEED M.P.H. MIN.RAD.CURVE CHAINS LIGHTING TARE WEIGHT TONNES GANGWAYS TRAIN COMMUNICATION BUFFERS SEATS

BASIC TYPE AIR BT10 & BT10a(ONE OF EACH) STEEL AUTOMATIC SOLID SHANK(ALLIANCE NO.2 LONG SHANK) ELECTRIC(BR) FULL AIR CONDITIONING 125 4.5 FLUORESCENT & TUNGSTEN 39 (EST.) CENTRALLY SUPPORTED-SWIVELING-FLE XIBLE DIAPHRAGM-STEEL FACE PLATE PUBLIC ADDRESS & TRANSMITTER NOT FITTED INTER-CITY 70

TRACTION DATA FOR MULTIPLE UNITS

HST

INTRODUCED-EASTERN REGION 1978, RECLASSIFIED 1985, CONVERTED TO TREM & DECLASSIFIED 1987.

BASIC TYPE

VARIANTS

NONE

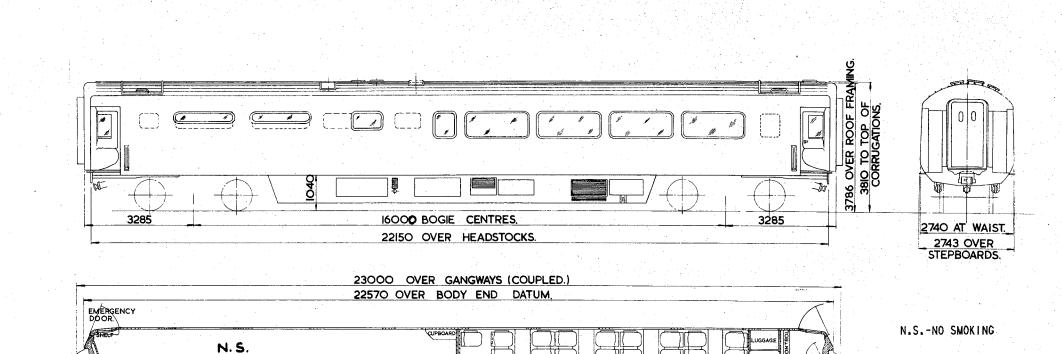
Original © BRB Residuary Ltd

Original diagrams courtesy of Eddie Knorn. This PDF copy by J.D. Faulkner, 2012

(visit http://www.barrowmoremrg.co.uk)

ALTERNATIVES

TRAILER RESTAURANT SECOND WITH BUFFET-HST



N. S.

8700 SALOON.

ð

STAFF

сюміч

1010

30

20

OVEN

REFRIG

KITCHEN

3382

STILLS UNIT

CLASS ---

SEATS TOILETS COMPARTMENTS GUARDS COMPARTMENTS VENTILATION CATERING EQUIPMENT 35 FULL AIR CONDITIONING ELECTRIC MICROWAVE/MICROAIRE

STORAGE

80

BOTTLE GLASS

4198

SERVICE AREA

ISSUE DATE 4 MAR 87

BR 695

WASTE DISPOS UNIT

20 20 1265 1160

TRSB

GK 202

Original © BRB Residuary Ltd

EMERGENCY 170

2575

Original diagrams courtesy of Eddie Knorn. This PDF copy by J.D. Faulkner, 2012

(visit http://www.barrowmoremrg.co.uk)

ORIGINAL DIAGRAMS FOR REFERENCE :-

GK 202	
	BASIC TYPE
BRAKES BOGIE/SUSPENSION BODY CONSTRUCTION COUPLINGS TRAIN HEATING MAX.SPEED M.P.H. MIN.RAD.CURVE CHAINS LIGHTING	AIR BT10 & BT10g(ONE OF EACH) 2 LONG SHANK) STEEL AUTOMATIC SOLID SHANK(ALLIANCE NO ELECTRIC(BR)FULL AIR CONDITIONING 125 4.5 FLUORESCENT & TUNGSTEN
TARE WEIGHT TONNES GANGWAYS	36 CENTRALLY SUPPORTED-SWIVELLING-FO AM DIAPHRAGM-STEEL FACE PLATE STEEL FACE PLATE
TRAIN COMMUNICATION BUFFERS	PUBLIC ADDRESS WITH TRANSMITTER NOT FITTED

		AD ANN TIDIE	1011 70
TRACTION	DATA F	OR MULTIPLE	UNITS

HST-

INTRODUCED-CLASS 253 WESTERN REGION 1976-CLASS 254 EASTERN REGION 1978, DECLASSIFIED 1987.

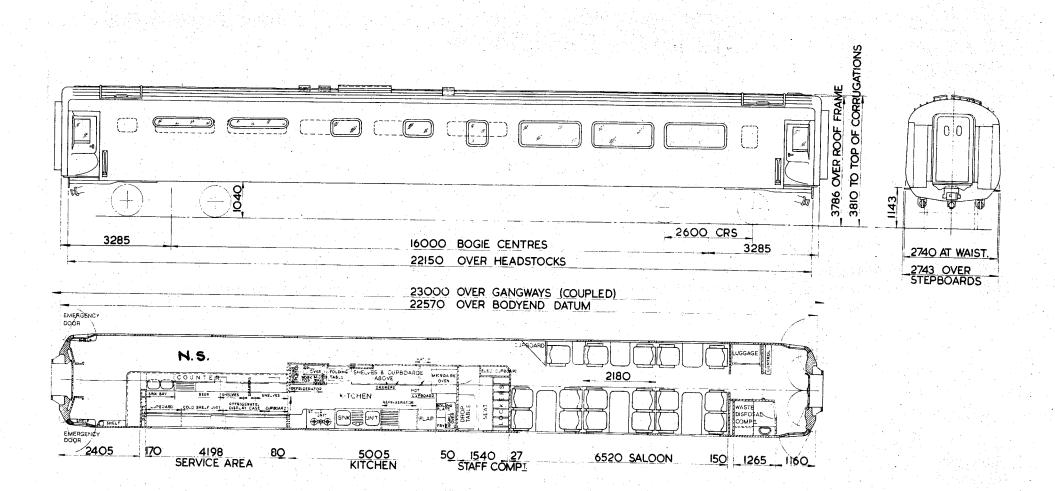
BASIC TYPE

GK 202 OA

VARIANTS

OB GANGWAYS HAVE FLEXIBLE DIAPHRAGM.

TRAILER	RESTAURANT	UNCLASSED	WITH	BUFFET-HST



CLASS ---

TRUB

GK 401

SEATS 17 TOILETS -COMPARTMENTS -GUARDS COMPARTMENTS -VENTILATION FUI CATERING EQUIPMENT ELI

Original © BRB Residuary Ltd

FULL AIR CONDITIONING ELECTRIC-MICROWAVE/MICROAIRE

Original diagrams courtesy of Eddie Knorn. This PDF copy by J.D. Faulkner, 2012

(visit http://www.barrowmoremrg.co.uk)

DATE

MAR 87

ISSUE

5

ORIGINAL DIAGRAMS FOR REFERENCE .- BR 697

GK 401

BRAKES BOGIE/SUSPENSION BODY CONSTRUCTION COUPLINGS TRAIN HEATING MAX.SPEED M.P.H. MIN.RAD.CURVE CHAINS LIGHTING TARE WEIGHT TONNES GANGWAYS TRAIN COMMUNICATION BUFFERS BUFFERS SEATS

BASIC TYPE	ALTERNATIVES
AIR BT10 & BT10a(ONE OF EACH) STEEL	BT10b & BT10
AUTOMATIC SOLID SHANK(ALLIANCE No. LONG SHANK) ELECTRIC(BR) FULL AIR CONDITIONING 125	
4.5 FLUORESCENT & TUNGSTEN 38	39
CENTRALLY SUPPORTED-SWIVELING-FLEXIBLE DIAPHRAGM-STEEL FACE PL PUBLIC ADDRESS & TRANSMITTER NOT FITTED	.ATE
INTER-CITY 70	A.P.T.

LOC(ONE OF EACH)

TRACTION DATA FOR MULTIPLE UNITS

HST INTRODUCED-CLASS 253 WESTERN REGION 1976-WEST OF ENGLAND 1979-NORTHEAST/SOUTHWEST INTRODUCED 1981- CLASS 254 EASTERN REGION 1978. DECLASSIFIED 1987.

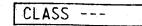
BASIC TYPE

GK 401 0A

VARIANTS

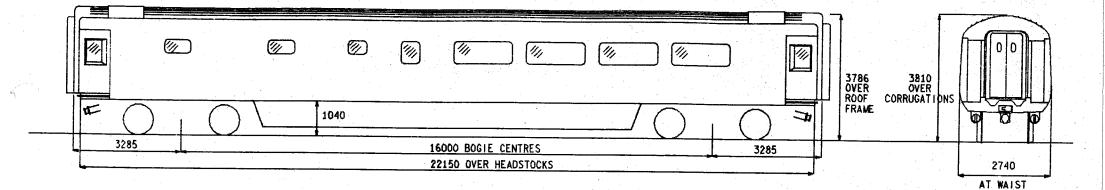
OB BTIOD & BTIOC BOGIES(ONE OF EACH), TARE 39. OC BT10b & BT10c BOGIES(ONE OF EACH), TARE 39, A.P.T. SEATS.

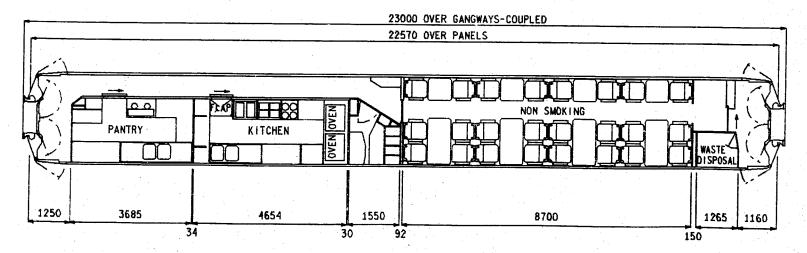
TRAILER RESTAURANT FIRST WITH KITCHEN-HST



TRFK

GL 101





SEATS TOILETS COMPARTMENTS GUARDS COMPARTMENTS VENTILATION CATERING EQUIPMENT

FULL AIR CONDITIONING ELECTRIC-MICROWAVE/MICROAIRE

24

ORIGINAL DIAGRAMS FOR REFERENCE :- BR 696

ISSUE DATE 2 MAR 87

GL 101

BASIC TYPE

BRAKES BOGIE/SUSPENSION BODY CONSTRUCTION COUPLINGS TRAIN HEATING MAX.SPEED M.P.H. MIN.RAD.CURVE CHAINS LIGHTING TARE WEIGHT TONNES CANCHAYS GANGWAYS TRAIN COMMUNICATION BUFFERS SEATS

AIR BT10 & BT10g(ONE OF EACH) STEEL AUTOMATIC SOLID SHANK(ALLIANCE NO.2-LONG SHANK) ELECTRIC(BR)FULL AIR CONDITIONING 125 4.5 FLUORESCENT & TUNGSTEN 37 CENTRALLY SUPPORTED-SWIVELLING-FLEXIBLE DIAPHRAGM-STEEL FACE PLATE PUBLIC ADDRESS NOT FITTED IC 80

TRACTION DATA FOR MULTIPLE UNITS HST-INTRODUCED 1978, DECLASSIFIED 1987.

BASIC TYPE

GL 101 0A

VARIANTS

NONE

Original © BRB Residuary Ltd

Original diagrams courtesy of Eddie Knorn. This PDF copy by J.D. Faulkner, 2012

(visit http://www.barrowmoremrg.co.uk)

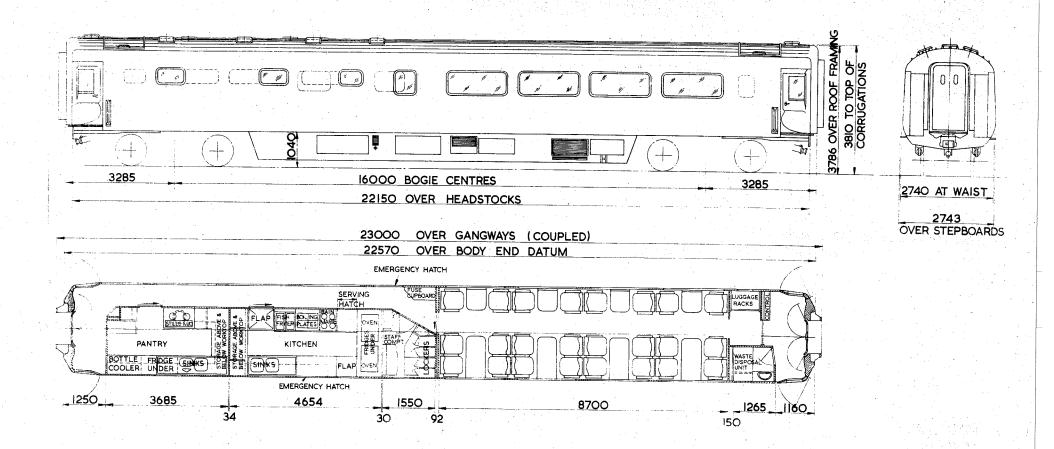
ALTERNATIVES


TRAILER RESTAURANT UNCLASSED WITH KITCHEN-HST

CLASS ---

TRUK









BUFFERS

HST-

BRAKES BOGIE/SUSPENSION BODY CONSTRUCTION COUPL INGS TRAIN HEATING MAX.SPEED M.P.H. MIN.RAD.CURVE CHAINS LIGHTING TARE WEIGHT TONNES GANGWAYS TRAIN COMMUNICATION

BASIC TYPE

AIR

125

BT10 & BT10a(ONE OF EACH) STEEL AUTOMATIC SOLID SHANK(ALLIANCE NO.2 LONG SHANK) ELECTRIC(BR)FULL AIR CONDITIONING FLUORESCENT & TUNGSTEN

ALTERNATIVES

di ta

(visit http://www.barrowmoremrg.co.uk)

37 CENTRALLY SUPPORTED-SWIVELLING-FLEXIBLE DIAPHRAGM-STEEL FACE PLATE PUBLIC ADDRESS

TRACTION DATA FOR MULTIPLE UNITS

INTRODUCED 1978, DECLASSIFIED 1987.

BASIC TYPE GL 402 DA

VARIANTS NONE

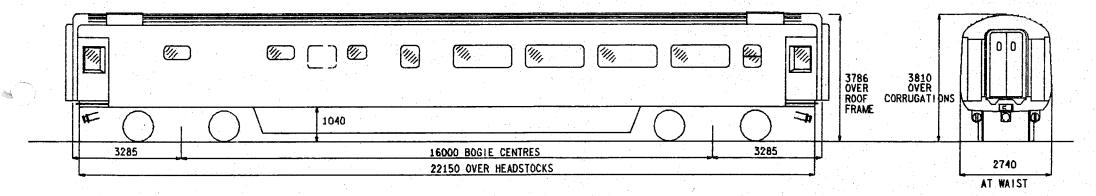
Original © BRB Residuary Ltd

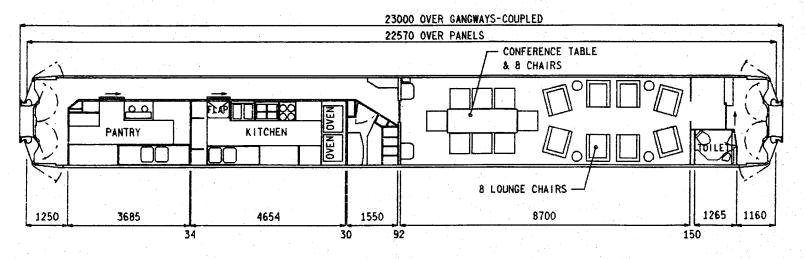
TRAILER LOUNGE UNCLASSED WITH KITCHEN-HST

CLASS ---

TLUK

GM 401





SEATS TOILETS COMPARTMENTS GUARDS COMPARTMENTS VENTILATION CATERING EQUIPMENT

FULL AIR CONDITIONING ELECTRIC-MICROWAVE/NICROAIRE

16 1

Original © BRB Residuary Ltd

Original diagrams courtesy of Eddie Knorn. This PDF copy by J.D. Faulkner, 2012

(visit http://www.barrowmoremrg.co.uk)

DATE MAR 87

I SSUE 2 GM 401

BASIC TYPE

ALTERNATIVES

BRAKES BOGIE/SUSPENSION BODY CONSTRUCTION COUPL INGS TRAIN HEATING MAX.SPEED M.P.H. MIN.RAD.CURVE CHAINS LIGHTING TARE WEIGHT TONNES GANCWAYS TRAIN COMMUNICATION BUFFERS

AIR BT10 & BT10o(ONE OF EACH) STEEL AUTOMATIC SOLID SHANK(ALLIANCE NO .2-LONG SHANK) ELECTRIC(BR)FULL AIR CONDITIONING 125 4.5 FLUORESCENT & TUNGSTEN 36.5 (ESTIMATED) CENTRALLY SUPPORTED-SWIVELLING-FLEXIBLE DIAPHRAGM-STEEL FACE PLATE PUBLIC ADDRESS NOT FITTED

TRACTION DATA FOR MULTIPLE UNITS

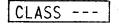
HST-INTRODUCED 1978, -MODIFIED TO LOUNGE CAR 1984, DECLASSIFIED 1987.

BASIC TYPE GM 401 OA

VARIANTS NONE 1

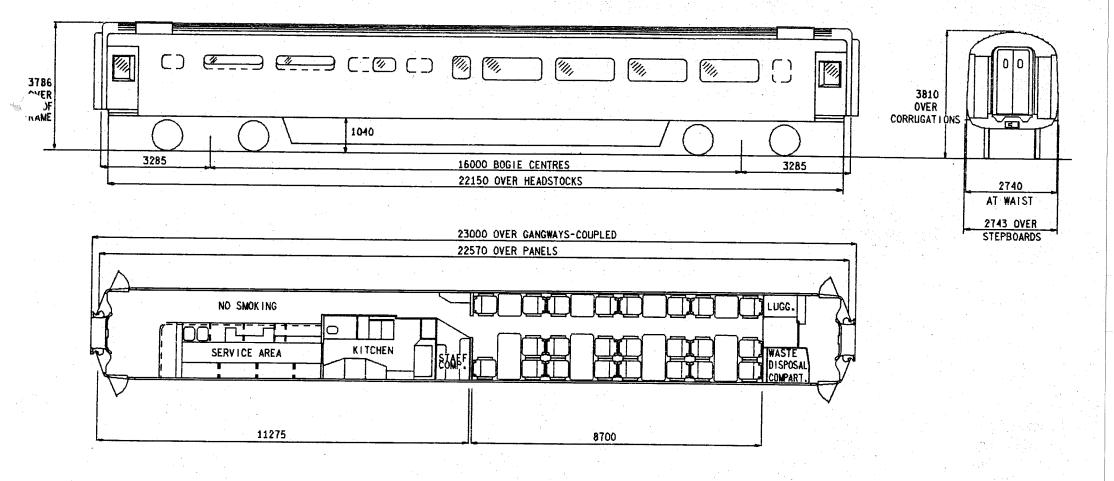
Med al 10000

TRAILER RESTAURANT WITH BUFFET-HST









SEATS TOILETS COMPARTMENTS GUARDS COMPARTMENTS VENTILATION CATERING EQUIPMENT

FULL AIR CONDITIONING ELECTRIC-MICROWAVE/MICROAIRE

23

Original © BRB Residuary Ltd

Original diagrams courtesy of Eddie Knorn. This PDF copy by J.D. Faulkner, 2012

2 MAR 87 (visit http://www.barrowmoremrg.co.uk)

DATE

I SSUE 2

GN 401

BRAKES BOGIE/SUSPENSION BODY CONSTRUCTION COUPLINGS TRAIN HEATING MAX.SPEED M.P.H. MIN.RAD.CURVE CHAINS LIGHTING TARE WEIGHT TONNES GANGWAYS TRAIN COMMUNICATION BUFFERS

BASIC TYPE

AIR BT10 & BT10g(ONE OF EACH) STEEL AUTOMATIC SOLID SHANK (ALLIANCE No 2 LONG SHANK) ELECTRIC(BR)FULL AIR CONDITIONING 125 4.5 FLUORESCENT & TUNGSTEN 36 (ESTIMATED) CENTRALLY SUPPORTED-SWIVELLING-FLEXIBLE DIAPHRAGM-STEEL FACE PLATE PUBLIC ADDRESS WITH TRANSMITTER NOT FITTED

TRACTION DATA FOR MULTIPLE UNITS

HST-

INTRODUCED 1978, - MODIFIED TO TRAILER RESTAURANT BUFFET 1985, DECLASSIFIED 1987.

BASIC TYPE GN 401 0A

VARIANTS NONE ANTE

ALTERNATIVES